



Lenovo ThinkServer RD350 (E5-2600 v3)

Product Guide (withdrawn product)

The Lenovo® ThinkServer® RD350 1U two-socket rack server that blends outstanding flexibility and expandability. It is ideal for customers that require high performance in a space-constrained environment and is an excellent choice for applications such as Infrastructure, web server and hosting, departmental virtualization, and line-of-business applications.

The versatile, 1U ThinkServer RD350 is a two-socket server that features Intel Xeon E5-2600 v3 processors and supports up to 512 GB of DDR4 memory, 12 cores, and 24 threads per socket. With the capability to support mix and match internal hard disk drive (HDD) and solid-state drive (SSD) storage with up to 40 TB of storage, up to six fans, hot-swap redundant power supplies, a dedicated Gigabit Ethernet out-of-band management port, and two integrated Gigabit Ethernet onboard ports, the ThinkServer RD350 provides leading features and capabilities in a highly flexible design.

The following figure shows the ThinkServer RD350.



Figure 1. The ThinkServer RD350

Did you know?

The next-generation ThinkServer RD350 delivers impressive compute power per watt and incorporates energy-smart features for minimized costs and efficient performance. The 80 PLUS Titanium power supply units (PSUs) can deliver 96% efficiency at 50% load.

The RD350 also provides outstanding memory performance that is achieved by supporting two-RDIMMs-per-channel configurations at speeds up to 12% faster than the Intel specification, while still maintaining world-class reliability.

Key features

The RD350 is a versatile 1U two-socket business-critical server that offers improved performance and payas-you-grow flexibility along with new features that improve server management capability. This powerful system is designed for your most important business applications and cloud deployments.

Combining balanced performance and flexibility, the RD350 is a great choice for small and medium businesses. It can provide outstanding uptime to keep business-critical applications and cloud deployments running safely. Ease of use and comprehensive systems management tools help make deployment easier. Outstanding reliability, availability, and serviceability (RAS) and high-efficiency design improve your business environment and help save operational costs.

Scalability and performance

The RD350 offers numerous features to boost performance, improve scalability, and reduce costs:

- Improves productivity by offering superior system performances with up to 12-core processors, up to 30 MB of L3 cache, and up to 9.6 GT/s QPI interconnect links.
- Supports up to two processors, 24 cores, and 48 threads maximize the concurrent execution of multi-threaded applications.
- Intelligent and adaptive system performance with energy efficient Intel Turbo Boost Technology allows CPU cores to run at maximum speeds during peak workloads by temporarily going beyond processor thermal design power (TDP).
- Intel Hyper-Threading Technology boosts performance for multithreaded applications by enabling simultaneous multithreading within each processor core, up to two threads per core.
- Intel Virtualization Technology integrates hardware-level virtualization hooks that allow operating system vendors to better utilize the hardware for virtualization workloads.
- Intel Advanced Vector Extensions 2.0 (AVX 2.0) enable acceleration of enterprise-class workloads such as databases, enterprise resource planning, and others.
- Up to 2133 MHz memory speeds with two DIMMs per channel running at 2133 MHz to help maximize system performance.
- Up to 1024 GB of memory capacity with 64 GB LRDIMMs.
- The 12 Gbps SAS internal storage connectivity doubles the data transfer rate compared to 6 Gb SAS solutions to maximize performance of storage I/O-intensive applications.
- Flexible and scalable internal storage configurations provide for up to 40TB of storage capacity (four 10TB drives) in a 1U rack form factor.
- The use of solid-state drives (SSDs) instead of or along with traditional spinning drives (HDDs) can significantly improve I/O performance. An SSD can support up to 100 times more I/O operations per second (IOPS) than a typical HDD.
- The server offers up to two PCI Express (PCIe) 3.0 I/O expansion slots.
- With Intel Integrated I/O Technology, the PCI Express 3.0 controller is integrated into the Intel Xeon processor E5 family. This helps to dramatically reduce I/O latency and increase overall system performance.

Availability and serviceability

The RD350 provides many features to simplify serviceability and increase system uptime:

- Tool-less cover removal provides easy access to upgrades and serviceable parts, such as processors, memory DIMMs, and adapter cards.
- The server offers hot-swap drives supporting RAID redundancy for data protection and greater system uptime.
- The server offers redundant hot-swap power supplies and redundant fans to provide availability for

business-critical applications.

- The new diagnostics LCD display panel simplifies servicing, speeds up problem resolution, and helps improve system availability.
- Solid-state drives (SSDs) offer significantly better reliability than traditional mechanical HDDs for greater uptime.
- Built-in ThinkServer System Manager TSM continuously monitors system parameters and triggers alerts to minimize downtime.
- One or three-year customer replaceable unit and onsite limited warranty (depending on model), next business day 9x5. Optional service upgrades are available.

Manageability and security

Powerful systems management features simplify local and remote management of the RD350:

- The server includes ThinkServer Service Module (TSM) to monitor server availability and perform remote management.
- TSM Premium is an optional upgrade key that provides support for ThinkServer Energy Manager (TEM). TEM uses TSM to capture real-time power and temperature data from the server and provides automated controls to lower energy costs.
- Embedded ThinkServer Deployment Manager (TDM) provides a complete set of provisioning capabilities from a single interface, automating many of the tasks associated with server provisioning.
- An optional Trusted Platform Modules (TPM) enables advanced cryptographic functionality such as digital signatures and Windows BitLocker encryption, a Windows data protection feature. The server supports TPM 2.0 or TPM 1.2 depending on the TPM option selected.
- Intel Execute Disable Bit functionality can help prevent certain classes of malicious buffer overflow attacks when combined with a supporting operating system.
- Intel Trusted Execution Technology provides enhanced security through hardware-based resistance to malicious software attacks, allowing an application to run in its own isolated space, protected from all other software running on a system.

Energy efficiency

The RD350 offers the following energy-efficiency features to save energy, reduce operational costs, increase energy availability, and contribute to the green environment:

- Energy-efficient planar components help lower operational costs.
- High-efficiency power supplies with 80 PLUS Platinum and Titanium certifications.
- Intel Intelligent Power Capability powers individual processor elements on and off as needed, to reduce power draw.
- Low-voltage Intel Xeon processors draw less energy to satisfy the demands of power and thermally constrained data centers and telecommunication environments.
- Low-voltage 1.2 V DDR4 memory DIMMs consume up to 20% less energy compared to 1.35 V DDR3 DIMMs.
- Solid-state drives (SSDs) consume less power than traditional spinning HDDs.
- ThinkServer Energy Manager™ provides advanced data center power notification and management to help achieve lower heat output and reduced cooling needs.

Locations of key components and connectors

The RD350 is available either with 3.5-inch hot-swap drive bays or 2.5-inch hot-swap drive bays. The following figure shows the front of the server.

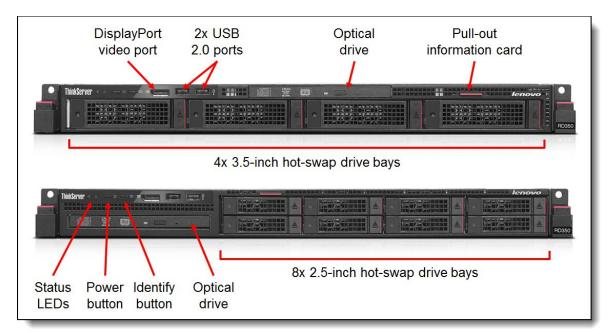


Figure 2. Front view of the ThinkServer RD350 (3.5-inch drive-bay and 2.5-inch drive-bay models) The following figure shows the rear of the RD350 server.

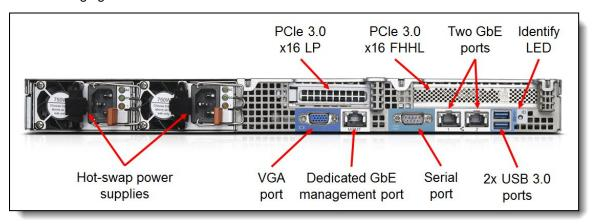


Figure 3. Rear view of the ThinkServer RD350

The following figure shows the locations of key components inside the server.




Figure 4. Inside view of the ThinkServer RD350

Standard specifications

The following table lists the standard specifications.

Table 1. Standard specifications

| Components | Specification |
|-------------------|--|
| Machine type | 70D6, 70D7, 70D8, and 70D9 |
| Form factor | 1U Rack. |
| Processor | Up to two Intel Xeon E5-2600 v3 Series CPUs, with up to 105 W SKUs and up to 12 cores per CPU |
| Chipset | Intel C610 |
| Memory | Up to 16 DDR4 DIMM sockets (8 DIMMs per processor). RDIMMs and Load Reduced (LR)-DIMMs are supported. Memory types cannot be intermixed. Memory speed up to 2133 MHz |
| Memory | With RDIMMs: Up to 512 GB with 16x 32 GB RDIMMs and two processors |
| maximums | With LRDIMMs: Up to 1024 GB with 16x 64 GB LRDIMMs and two processors |
| Memory protection | ECC, Patrol Scrubbing, Demand Scrubbing, Sparing, Mirroring, and Lockstep Mode |
| Disk drive bays | Up to 8x 2.5" hot-swap SAS/SATA HDDs, or up to 4x 3.5" hot-swap SAS/SATA HDDs |

| Components | Specification |
|--------------------------|--|
| Maximum internal storage | Up to 9.6 TB with 8x 1.2 TB 2.5" SAS HDDs, or up to 48 TB with 4x 12 TB 3.5" NL SAS/SATA HDDs. Intermix of SAS/SATA is supported. |
| Storage controller | Embedded RAID110i JBOD 6 GB SATA RAID 0/1/10 with optional RAID 5 via an upgrade key installed on the system board Optional advanced RAID adapter installs in PCIe slot 1: RAID500 6 Gb SAS & SATA RAID JBPD/0/1/10 w/ optional RAID 5 and 50 RAID710 6 Gb SAS & SATA RAID 0/1/5/6/10/50/60 w/ 1 GB cache and optional CacheVault / CacheCade / FastPath |
| Optical drive bays | One optional slimline drive, standard in some models. Support for DVD-ROM or Multiburner. |
| Tape drive bays | None. |
| Network interfaces | Two integrated RJ-45 Gigabit Ethernet 1000BASE-T ports (Intel i210) for the operating system, Port 1 can be configured as shared with with systems management. Dedicated Gigabit Ethernet port for systems management |
| PCI Expansion | Up to two slots, depending on the riser cards installed. The slots are as follows: • Slot 1: PCle 3.0 x16 half-length full-height |
| slots | Slot 2: PCle 3.0 x16 half-length low-profile (requires the second processor to be installed) |
| Ports | Front: 2x USB 2.0 and 1x DisplayPort video. Optional DisplayPort to VGA dongle, part number 4X90F92980 |
| | Rear: 2x USB 3.0, 1x DB-15 VGA video, 1x RJ-45 systems management, 2x RJ-45 GbE network ports, 1x DB-9 serial port |
| | Internal: 2x SD Card slots (supporting SDHC cards; for embedded hypervisor) |
| Cooling | Up to 6 simple-swap (non-hot-swap) redundant fans: • With 1 processor: 4 fans (3 + 1 redundant) |
| | With 2 procesosrs: 6 fans (5 + 1 redundant) |
| Power supply | Up to two redundant hot-swap 450W, 550 W, or 750 W High Efficiency Platinum AC power supplies (all 110-240V), or 750 W High Efficiency Titanium AC power supply (220-240V) |
| Hot-swap parts | Hard drives and power supplies |
| Systems management | Unified Extensible Firmware Interface (UEFI), Onboard Aspeed AST2400 graphics/management processor, IPMI 2.0-compliant baseboard management controller (BMC). Supports ThinkServer management software: • ThinkServer System Manager (TSM) |
| | ThinkServer System Manager Premium (adds iKVM remote control and remove media) |
| | ThinkServer Deployment Manager ThinkServer Deployment Manager ThinkServer Deployment Manager |
| | ThinkServer Energy Manager (activated with TSM Premium) Destroy Deak for Microsoft System Contor Operations Manager |
| | Partner Pack for Microsoft System Center Operations Manager Partner Pack for VMware vCenter |
| Security features | Power-on and administrator password. Optional Trusted Platform Module (TPM) 2.0 or 1.2. Chassis intrusion switch standard on some models, not available on others. |

| Components | Specification |
|-----------------------------|--|
| Video | Onboard Aspeed AST2400 with 16MB memory, one DisplayPort on front, one VGA on rear. Maximum resolution: 1920x1200@60Hz |
| Operating systems supported | Microsoft Windows Server, Red Hat Enterprise Linux, SUSE Linux Enterprise Server, VMware ESXi, Citrix XenServer. See the Operating system support section for specifics. |
| Limited warranty | One or three-year limited onsite service with 9x5/Next Business Day |
| Service and support | Optional service upgrades are available through Lenovo Services |
| Dimensions | Height: 43 mm (1.7 in), width: 482 mm (19 in), depth: 782 mm (30.8 in) |
| Weight | Minimum configuration: 13 kg (28.7 lb), maximum: 19.1 kg (42.1 lb) |

Standard models - US & Canada

The following table lists the models of the RD350 available in USA and Canada.

All models in this table have:

- No chassis intrusion switch
- Slides rail kit
- 3 year on-site warranty

Table 2. Models for USA and Canada

| Model | Processor | Memory | RAID | Drives | NIC | I/O slots std/max | Optical | Power supply | TPM key | TSM key |
|---------------|---------------------------|---------|--------------|--------|-----------|-------------------------|------------|--------------|------------|------------|
| Models with 4 | x 3.5-inch hot-swap dr | ve bays | • | | | • | | • | | |
| 70D6001YUX | 1x E5-2603 v3 1.60 GHz | 1x 4GB | RAID 110i | Open | 2x GbE | 0/2 | DVD R/W | 1x 550W | Std | Opt |
| 70D60020UX | 1x E5-2609 v3 1.90 GHz | 1x 8GB | RAID 110i | Open | 2x GbE | 1/2 | DVD R/W | 1x 550W | Std | Opt |
| 70D60021UX | 1x E5-2620 v3 2.40 GHz | 1x 8GB | RAID 110i | Open | 2x GbE | 1/2 | DVD R/W | 1x 550W | Std | Opt |
| 70D60023UX | 1x E5-2650 v3 2.30 GHz | 1x 8GB | RAID 110i | Open | 2x GbE | 1/2 | DVD R/W | 1x 550W | Std | Opt |
| 70D60024UX | 1x E5-2660 v3 2.60 GHz | 1x 8GB | RAID 110i | Open | 2x GbE | 1/2 | DVD R/W | 1x 550W | Std | Opt |
| 70D60025UX | 1x E5-2603 v3 1.60 GHz | 1x 8GB | RAID 110i | Open | 2x GbE | 1/2 | DVD R/W | 1x 550W | Std | Opt |
| 70D60026UX | 1x E5-2630 v3 2.40 GHz | 1x 8GB | RAID 110i | Open | 2x GbE | 1/2 | DVD R/W | 1x 550W | Std | Opt |
| 70D60035UX | 1x E5-2620 v3 2.40 GHz | 1x 8GB | RAID 110i | 1 TB* | 2x GbE | 1/2 | DVD R/W | 2x 750W | Std | Std |
| 70D70002UX | 1x E5-2620 v3 2.40 GHz | 1x 8GB | RAID 500 | Open | 2x GbE | 1/2 | DVD R/W | 1x 550W | Std | Opt |
| Models with 8 | x 2.5-inch hot-swap dr | ve bays | | | | | | | | |
| 70D8001TUX | 1x E5-2603 v3 1.60 GHz | 1x 4GB | RAID 110i | Open | 2x GbE | 0/2 | DVD R/W | 1x 550W | Std | Opt |
| 70D8001UUX | 1x E5-2609 v3 1.90 GHz | 1x 8GB | RAID 110i | Open | 2x GbE | 1/2 | DVD R/W | 1x 550W | Std | Opt |
| 70D8001VUX | 1x E5-2620 v3 2.40 GHz | 1x 8GB | RAID 110i | Open | 2x GbE | 1/2 | DVD R/W | 1x 550W | Std | Opt |
| 70D8001WUX | 1x E5-2640 v3 2.60 GHz | 1x 8GB | RAID 110i | Open | 2x GbE | 1/2 | DVD R/W | 1x 550W | Std | Opt |
| 70D8001XUX | 1x E5-2650 v3 2.30 GHz | 1x 8GB | RAID 110i | Open | 2x GbE | 1/2 | DVD R/W | 1x 550W | Std | Opt |
| 70D8001YUX | 1x E5-2660 v3 2.60 GHz | 1x 8GB | RAID 110i | Open | 2x GbE | 1/2 | DVD R/W | 1x 550W | Std | Opt |
| 70D80020UX | 1x E5-2603 v3 1.60 GHz | 1x 8GB | RAID 110i | Open | 2x GbE | 1/2 | DVD R/W | 1x 550W | Std | Opt |
| 70D80021UX | 1x E5-2630 v3 2.40 GHz | 1x 8GB | RAID 110i | Open | 2x GbE | 1/2 | DVD R/W | 1x 550W | Std | Opt |
| 70D90002UX | 1x E5-2620 v3 2.40 GHz | 1x 8GB | RAID 110i | Open | 2x GbE | 1/2 | DVD R/W | 1x 550W | Opt | Opt |

^{*} Standard drive is 1 TB 6Gb SATA 7200 RPM HDD

Refer to the Standard specifications section for information about standard features of the server.

Standard models - EMEA

The following table lists the models of the RD350 available in countries in Europe, Middle East and Africa (EMEA).

All models in this table have:

- Chassis intrusion switch standard
- Slides rail kit
- 1 year or 3 year on-site warranty as indicated

Table 3. Models for EMEA

| Model | Processor | Memory | RAID | Drives | NIC | I/O slots (sth/max) | Optical | Power supply | W'ty | TPM key | TSM key |
|---------------|---------------------------|------------|-----------------|--------|-------|------------------------|------------|--------------|------|------------|------------|
| Models with 4 | x 3.5-inch hot-sw | ap drive b | ays | • | | • | • | • | | | |
| 70D60000EA | 1x E5-2609 v3 1.90 GHz | 1x 4GB | RAID 110i+R5 | Open | 2xGbE | 1/2 | DVD R/W | 1x450W | 3 Yr | Std | Std |
| 70D60001EA | 1x E5-2620 v3 2.40 GHz | 1x 8GB | RAID 500 | Open | 2xGbE | 1/2 | DVD R/W | 2x450W | 3 Yr | Std | Std |
| 70D60002EA | 1x E5-2650 v3 2.30 GHz | 1x 16GB | RAID 710+CV | Open | 2xGbE | 1/2 | DVD R/W | 2x450W | 3 Yr | Std | Std |
| 70D60007EA | 1x E5-2603 v3 1.60 GHz | 1x 8GB | RAID 110i | Open | 2xGbE | 1/2 | DVD R/W | 1x750W | 1 Yr | Opt | Opt |
| 70D60008EA | 1x E5-2609 v3 1.90 GHz | 1x 8GB | RAID 110i | Open | 2xGbE | 1/2 | DVD R/W | 1x750W | 1 Yr | Opt | Opt |
| 70D60009EA | 1x E5-2620 v3 2.40 GHz | 1x 8GB | RAID 110i | Open | 2xGbE | 1/2 | DVD R/W | 1x750W | 1 Yr | Opt | Opt |
| 70D6000AEA | 1x E5-2630 v3 2.40 GHz | 1x 8GB | RAID 110i | Open | 2xGbE | 1/2 | DVD R/W | 1x750W | 1 Yr | Opt | Opt |
| 70D6000BEA | 1x E5-2640 v3 2.60 GHz | 1x 8GB | RAID 110i | Open | 2xGbE | 1/2 | DVD R/W | 1x750W | 1 Yr | Opt | Opt |
| 70D6000CEA | 1x E5-2650 v3 2.30 GHz | 1x 8GB | RAID 110i | Open | 2xGbE | 1/2 | DVD R/W | 1x750W | 1 Yr | Opt | Opt |
| 70D6000DEA | 1x E5-2660 v3 2.60 GHz | 1x 8GB | RAID 110i | Open | 2xGbE | 1/2 | DVD R/W | 1x750W | 1 Yr | Opt | Opt |
| 70D6000EEA | 1x E5-2603 v3 1.60 GHz | 1x 8GB | RAID 500 | Open | 2xGbE | 1/2 | DVD R/W | 1x750W | 1 Yr | Opt | Opt |
| 70D6000FEA | 1x E5-2609 v3 1.90 GHz | 1x 8GB | RAID 500 | Open | 2xGbE | 1/2 | DVD R/W | 1x750W | 1 Yr | Opt | Opt |
| 70D6000GEA | 1x E5-2620 v3 2.40 GHz | 1x 8GB | RAID 500 | Open | 2xGbE | 1/2 | DVD R/W | 1x750W | 1 Yr | Opt | Opt |
| 70D6000HEA | 1x E5-2630 v3 2.40 GHz | 1x 8GB | RAID 500 | Open | 2xGbE | 1/2 | DVD R/W | 1x750W | 1 Yr | Opt | Opt |
| 70D6000JEA | 1x E5-2640 v3 2.60 GHz | 1x 8GB | RAID 500 | Open | 2xGbE | 1/2 | DVD R/W | 1x750W | 1 Yr | Opt | Opt |
| 70D6000KEA | 1x E5-2650 v3 2.30 GHz | 1x 8GB | RAID 500 | Open | 2xGbE | 1/2 | DVD R/W | 1x750W | 1 Yr | Opt | Opt |
| 70D6000LEA | 1x E5-2660 v3 2.60 GHz | 1x 8GB | RAID 500 | Open | 2xGbE | 1/2 | DVD R/W | 1x750W | 1 Yr | Opt | Opt |
| 70D6000MEA | 1x E5-2603 v3 1.60 GHz | 1x 8GB | RAID 710+CV | Open | 2xGbE | 1/2 | DVD R/W | 1x750W | 1 Yr | Opt | Std |
| 70D6000NEA | 1x E5-2609 v3 1.90 GHz | 1x 8GB | RAID 710+CV | Open | 2xGbE | 1/2 | DVD R/W | 1x750W | 1 Yr | Opt | Std |
| 70D6000PEA | 1x E5-2620 v3 2.40 GHz | 1x 8GB | RAID 710+CV | Open | 2xGbE | 1/2 | DVD R/W | 1x750W | 1 Yr | Opt | Std |

| Model | Processor | Memory | RAID | Drives | NIC | I/O slots (sth/max) | Optical | Power supply | W'ty | TPM key | TSM key |
|---------------|---------------------------|------------|----------------|--------|-------|------------------------|------------|--------------|------|------------|------------|
| 70D6000QEA | 1x E5-2603 v3 1.60 GHz | 1x 16GB | RAID 710+CV | Open | 2xGbE | 1/2 | DVD R/W | 1x750W | 1 Yr | Opt | Std |
| 70D6000REA | 1x E5-2609 v3 1.90 GHz | 1x 16GB | RAID 710+CV | Open | 2xGbE | 1/2 | DVD R/W | 1x750W | 1 Yr | Opt | Std |
| 70D6000SEA | 1x E5-2620 v3 2.40 GHz | 1x 16GB | RAID 710+CV | Open | 2xGbE | 1/2 | DVD R/W | 1x750W | 1 Yr | Opt | Std |
| 70D6000TEA | 1x E5-2640 v3 2.60 GHz | 1x 8GB | RAID 710+CV | Open | 2xGbE | 1/2 | DVD R/W | 1x750W | 1 Yr | Opt | Std |
| 70D6000UEA | 2x E5-2640 v3 2.60 GHz | 1x 8GB | RAID 710+CV | Open | 2xGbE | 2/2 | DVD R/W | 1x750W | 1 Yr | Opt | Std |
| 70D6000VEA | 1x E5-2650 v3 2.30 GHz | 1x 8GB | RAID 710+CV | Open | 2xGbE | 1/2 | DVD R/W | 1x750W | 1 Yr | Opt | Std |
| 70D6000WEA | 2x E5-2650 v3 2.30 GHz | 1x 8GB | RAID 710+CV | Open | 2xGbE | 2/2 | DVD R/W | 1x750W | 1 Yr | Opt | Std |
| 70D60036EA | 1x E5-2609 v3 1.90 GHz | 1x 8GB | RAID 110i | Open | 2xGbE | 1/2 | DVD R/W | 1x450W | 3 Yr | Opt | Opt |
| Models with 8 | x 2.5-inch hot-sw | ap drive b | ays | | | | | | | | |
| 70D80000EA | 1x E5-2609 v3 1.90 GHz | 1x 8GB | RAID 710+CV | Open | 2xGbE | 1/2 | DVD R/W | 1x550W | 3 Yr | Std | Std |
| 70D80001EA | 1x E5-2620 v3 2.40 GHz | 1x 16GB | RAID 710+CV | Open | 2xGbE | 1/2 | DVD R/W | 1x550W | 3 Yr | Std | Std |
| 70D80003EA | 1x E5-2603 v3 1.60 GHz | 1x 8GB | RAID 110i | Open | 2xGbE | 1/2 | DVD R/W | 1x750W | 1 Yr | Opt | Opt |
| 70D80004EA | 1x E5-2609 v3 1.90 GHz | 1x 8GB | RAID 110i | Open | 2xGbE | 1/2 | DVD R/W | 1x750W | 1 Yr | Opt | Opt |
| 70D80005EA | 1x E5-2620 v3 2.40 GHz | 1x 8GB | RAID 110i | Open | 2xGbE | 1/2 | DVD R/W | 1x750W | 1 Yr | Opt | Opt |
| 70D80006EA | 1x E5-2630 v3 2.40 GHz | 1x 8GB | RAID 110i | Open | 2xGbE | 1/2 | DVD R/W | 1x750W | 1 Yr | Opt | Opt |
| 70D80007EA | 1x E5-2640 v3 2.60 GHz | 1x 8GB | RAID 110i | Open | 2xGbE | 1/2 | DVD R/W | 1x750W | 1 Yr | Opt | Opt |
| 70D80008EA | 1x E5-2650 v3 2.30 GHz | 1x 8GB | RAID 110i | Open | 2xGbE | 1/2 | DVD R/W | 1x750W | 1 Yr | Opt | Opt |
| 70D80009EA | 1x E5-2660 v3 2.60 GHz | 1x 8GB | RAID 110i | Open | 2xGbE | 1/2 | DVD R/W | 1x750W | 1 Yr | Opt | Opt |
| 70D8000AEA | 1x E5-2603 v3 1.60 GHz | 1x 8GB | RAID 500 | Open | 2xGbE | 1/2 | DVD R/W | 1x750W | 1 Yr | Opt | Opt |
| 70D8000BEA | 1x E5-2609 v3 1.90 GHz | 1x 8GB | RAID 500 | Open | 2xGbE | 1/2 | DVD R/W | 1x750W | 1 Yr | Opt | Opt |
| 70D8000CEA | 1x E5-2620 v3 2.40 GHz | 1x 8GB | RAID 500 | Open | 2xGbE | 1/2 | DVD R/W | 1x750W | 1 Yr | Opt | Opt |
| 70D8000DEA | 1x E5-2630 v3 2.40 GHz | 1x 8GB | RAID 500 | Open | 2xGbE | 1/2 | DVD R/W | 1x750W | 1 Yr | Opt | Opt |
| 70D8000EEA | 1x E5-2640 v3 2.60 GHz | 1x 8GB | RAID 500 | Open | 2xGbE | 1/2 | DVD R/W | 1x750W | 1 Yr | Opt | Opt |
| 70D8000FEA | 1x E5-2650 v3 2.30 GHz | 1x 8GB | RAID 500 | Open | 2xGbE | 1/2 | DVD R/W | 1x750W | 1 Yr | Opt | Opt |
| 70D8000GEA | 1x E5-2660 v3 2.60 GHz | 1x 8GB | RAID 500 | Open | 2xGbE | 1/2 | DVD R/W | 1x750W | 1 Yr | Opt | Opt |
| 70D8000HEA | 1x E5-2603 v3 1.60 GHz | 1x 8GB | RAID 710+CV | Open | 2xGbE | 1/2 | DVD R/W | 1x750W | 1 Yr | Opt | Std |

| Model | Processor | Memory | RAID | Drives | NIC | I/O slots (sth/max) | Optical | Power supply | W'ty | TPM key | TSM key |
|------------|---------------------------|------------|----------------|--------|-------|------------------------|------------|--------------|------|------------|------------|
| 70D8000JEA | 1x E5-2609 v3 1.90 GHz | 1x 8GB | RAID 710+CV | Open | 2xGbE | 1/2 | DVD R/W | 1x750W | 1 Yr | Opt | Std |
| 70D8000KEA | 1x E5-2620 v3 2.40 GHz | 1x 8GB | RAID 710+CV | Open | 2xGbE | 1/2 | DVD R/W | 1x750W | 1 Yr | Opt | Std |
| 70D8000LEA | 1x E5-2603 v3 1.60 GHz | 1x 16GB | RAID 710+CV | Open | 2xGbE | 1/2 | DVD R/W | 1x750W | 1 Yr | Opt | Std |
| 70D8000MEA | 1x E5-2609 v3 1.90 GHz | 1x 16GB | RAID 710+CV | Open | 2xGbE | 1/2 | DVD R/W | 1x750W | 1 Yr | Opt | Std |
| 70D8000NEA | 1x E5-2620 v3 2.40 GHz | 1x 16GB | RAID 710+CV | Open | 2xGbE | 1/2 | DVD R/W | 1x750W | 1 Yr | Opt | Std |
| 70D8000PEA | 1x E5-2640 v3 2.60 GHz | 1x 8GB | RAID 710+CV | Open | 2xGbE | 1/2 | DVD R/W | 1x750W | 1 Yr | Opt | Std |
| 70D8000QEA | 2x E5-2640 v3 2.60 GHz | 1x 8GB | RAID 710+CV | Open | 2xGbE | 2/2 | DVD R/W | 1x750W | 1 Yr | Opt | Std |
| 70D8000REA | 1x E5-2650 v3 2.30 GHz | 1x 8GB | RAID 710+CV | Open | 2xGbE | 1/2 | DVD R/W | 1x750W | 1 Yr | Opt | Std |
| 70D8000SEA | 2x E5-2650 v3 2.30 GHz | 1x 8GB | RAID 710+CV | Open | 2xGbE | 2/2 | DVD R/W | 1x750W | 1 Yr | Opt | Std |
| 70D80022EA | 1x E5-2620 v3 2.40 GHz | 1x 8GB | RAID 110i | Open | 2xGbE | 1/2 | DVD R/W | 2x450W | 3 Yr | Opt | Opt |

Refer to the Standard specifications section for information about standard features of the server.

Standard models - China

The following table lists the models of the RD350 available in countries in China.

All models in this table have:

- Chassis intrusion switch standard on some models as indicated
- Static rail kit on some models as indicated
- Basic 3Lx3 warranty

Table 4. Models for China

| Model | Processor | Memory | RAID | Drives | NIC | I/O slots | Optical | Power supply | TCM key | TSM key | Rail kit | Intrusion switch |
|----------------|------------------------------|------------|----------------|-------------------------|------------|--------------|------------|--------------|------------|------------|-------------|------------------|
| Models v | with 4x 3.5-ind | ch hot-swa | ap drive bay | s | | | | | | | | |
| 70D6 0005CN | 1x E5-2603 v3 1.60 GHz | 1x 8GB | RAID 110i | 2TB HDD SATA | 2x GbE | 1/2 | DVD ROM | 1x 550W | Opt | Opt | Static | None |
| 70D6 0006CN | 1x E5-2609 v3 1.90 GHz | 1x 8GB | RAID 110i | 2TB HDD SATA | 2x GbE | 1/2 | DVD ROM | 1x 550W | Opt | Opt | Static | None |
| 70D7 0003CN | 1x E5-2620 v3 2.40 GHz | 1x 8GB | RAID 710+CV | 240GB SSD SATA | 6x GbE* | 2 / 2† | DVD R/W | 2x 450W | Std | Std | Opt | Std |
| Models | with 8x 2.5-ind | ch hot-swa | ap drive bay | s | | | | | | | | |
| 70D8 0002CN | 1x E5-2620 v3 2.40 GHz | 1x 8GB | RAID 500 | 300GB HDD SAS 10K | 2x GbE | 1/2 | DVD ROM | 1x 550W | Opt | Opt | Static | None |

^{*} Includes ThinkServer I350-T4 PCIe 1Gb 4 Port Base-T Ethernet Adapter by Intel

Refer to the Standard specifications section for information about standard features of the server.

[†] Includes PCIe 3.0 x8 riser in slot 2

Standard models - Japan

The following table lists the models of the RD350 available in countries in Japan.

All models in this table have:

- No Chassis intrusion switch included
- Optional rail kit
- 1 year or 3 year on-site warranty as indicated (W'ty column)

Table 5. Models for Japan

| Model | Processor | Memory | RAID | Drives | NIC | I/O slots | Optical | Power supply | W'ty | TPM key | TSM key | |
|-------------|---|-----------|--------------|--------|-----------|--------------|----------|--------------|------|------------|------------|--|
| Models with | 4x 3.5-inch hot-swap d | rive bays | <u>I</u> | | | | <u> </u> | | | | | |
| 70D70006JN | 1x E5-2603 v3 1.60 GHz | 1x 8GB | RAID 110i | Open | 2x GbE | 0/2 | Optional | 1x 450W | 1 Yr | Opt | Opt | |
| Models with | Models with 8x 2.5-inch hot-swap drive bays | | | | | | | | | | | |
| 70D90004JN | 1x E5-2603 v3 1.60 GHz | 1x 8GB | RAID 110i | Open | 2x GbE | 0/2 | Optional | 1x 450W | 1 Yr | Opt | Opt | |
| 70D90005JN | 1x E5-2620 v3 2.40 GHz | 1x 8GB | RAID 110i | Open | 2x GbE | 0/2 | Optional | 1x 450W | 3 Yr | Opt | Opt | |
| 70D90006JN | 1x E5-2603 v3 1.60 GHz | 1x 8GB | RAID 110i | Open | 2x GbE | 0/2 | Optional | 1x 450W | 3 Yr | Opt | Opt | |

Refer to the Standard specifications section for information about standard features of the server.

Standard models - Argentina, Chile, Mexico

The following table lists the models of the RD350 available in Argentina, Chile and Mexico:

All models in this table have:

- · Chassis intrusion switch standard
- Slides rail kit
- 3 year on-site warranty

Table 6. Models for Argentina, Chile, Mexico

| Model** | Processor | Memory | RAID | Drives | NIC | I/O slots | Optical | Power supply | TPM key | TSM key | SD Card |
|---------------|--------------------------|----------------------|----------------|--------|-----------|--------------|------------|--------------|------------|------------|------------|
| Models with 4 | x 3.5-inch hot-swap | drive bay | s | | | | | | | | |
| 70D60012xx* | 2x E5-2630 v3 2.40GHz | 1x 8GB+ 1x16GB | RAID 710+CV | 1 TB† | 2x GbE | 2/2 | DVD R/W | 1x 750W | Std | Std | 8GB‡ |
| 70D60013xx* | 2x E5-2620 v3 2.40GHz | 1x 8GB | RAID 710+CV | 1 TB† | 2x GbE | 2/2 | DVD R/W | 1x 750W | Std | Std | 8GB‡ |
| 70D60014xx | 1x E5-2603 v3 1.60GHz | 1x 4GB | RAID 110i | Open | 2x GbE | 1/2 | DVD R/W | 1x 450W | Std | Opt | Opt |
| 70D60015xx | 1x E5-2603 v3 1.60GHz | 1x 8GB | RAID 110i | Open | 2x GbE | 1/2 | DVD R/W | 1x 450W | Std | Opt | Opt |
| 70D60016xx | 1x E5-2609 v3 1.90GHz | 1x 4GB | RAID 110i | Open | 2x GbE | 1/2 | DVD R/W | 1x 450W | Std | Opt | Opt |
| 70D60017xx | 1x E5-2609 v3 1.90GHz | 1x 8GB | RAID 110i | Open | 2x GbE | 1/2 | DVD R/W | 1x 450W | Std | Opt | Opt |
| 70D60018xx | 1x E5-2603 v3 1.60GHz | 1x 4GB | RAID 110i | Open | 2x GbE | 1/2 | DVD R/W | 1x 550W | Std | Opt | Opt |

| Model** | Processor | Memory | RAID | Drives | NIC | I/O slots | Optical | Power supply | TPM key | TSM key | SD Card |
|------------|--------------------------|--------|----------------|--------|-----------|--------------|------------|--------------|------------|------------|------------|
| | | | | | | | | | | | |
| 70D60019xx | 1x E5-2603 v3 1.60GHz | 1x 8GB | RAID 110i | Open | 2x GbE | 1/2 | DVD R/W | 1x 550W | Std | Opt | Opt |
| 70D6001Axx | 1x E5-2609 v3 1.90GHz | 1x 4GB | RAID 110i | Open | 2x GbE | 1/2 | DVD R/W | 1x 550W | Std | Opt | Opt |
| 70D6001Bxx | 1x E5-2609 v3 1.90GHz | 1x 8GB | RAID 110i | Open | 2x GbE | 1/2 | DVD R/W | 1x 550W | Std | Opt | Opt |
| 70D6001Cxx | 1x E5-2603 v3 1.60GHz | 1x 4GB | RAID 500 | Open | 2x GbE | 1/2 | DVD R/W | 1x 550W | Std | Opt | Opt |
| 70D6001Dxx | 1x E5-2603 v3 1.60GHz | 1x 8GB | RAID 500 | Open | 2x GbE | 1/2 | DVD R/W | 1x 550W | Std | Opt | Opt |
| 70D6001Exx | 1x E5-2609 v3 1.90GHz | 1x 4GB | RAID 500 | Open | 2x GbE | 1/2 | DVD R/W | 1x 550W | Std | Opt | Opt |
| 70D6001Fxx | 1x E5-2609 v3 1.90GHz | 1x 8GB | RAID 500 | Open | 2x GbE | 1/2 | DVD R/W | 1x 550W | Std | Opt | Opt |
| 70D6001Gxx | 1x E5-2620 v3 2.40GHz | 1x 8GB | RAID 110i | Open | 2x GbE | 1/2 | DVD R/W | 1x 550W | Std | Opt | Opt |
| 70D6001Hxx | 1x E5-2620 v3 2.40GHz | 1x 8GB | RAID 500 | Open | 2x GbE | 1/2 | DVD R/W | 1x 550W | Std | Opt | Opt |
| 70D6001Jxx | 1x E5-2630 v3 2.40GHz | 1x 8GB | RAID 110i | Open | 2x GbE | 1/2 | DVD R/W | 1x 550W | Std | Opt | Opt |
| 70D6001Kxx | 1x E5-2630 v3 2.40GHz | 1x 8GB | RAID 500 | Open | 2x GbE | 1/2 | DVD R/W | 1x 550W | Std | Opt | Opt |
| 70D6001Lxx | 1x E5-2630 v3 2.40GHz | 1x 8GB | RAID 110i | Open | 2x GbE | 1/2 | DVD R/W | 1x 750W | Std | Opt | Opt |
| 70D6001Mxx | 1x E5-2630 v3 2.40GHz | 1x 8GB | RAID 500 | Open | 2x GbE | 1/2 | DVD R/W | 1x 750W | Std | Opt | Opt |
| 70D6001Nxx | 1x E5-2640 v3 2.60GHz | 1x 8GB | RAID 110i | Open | 2x GbE | 1/2 | DVD R/W | 1x 750W | Std | Opt | Opt |
| 70D6001Pxx | 1x E5-2640 v3 2.60GHz | 1x 8GB | RAID 500 | Open | 2x GbE | 1/2 | DVD R/W | 1x 750W | Std | Opt | Opt |
| 70D6001Qxx | 1x E5-2650 v3 2.30GHz | 1x 8GB | RAID 110i | Open | 2x GbE | 1/2 | DVD R/W | 1x 750W | Std | Opt | Opt |
| 70D6001Rxx | 1x E5-2650 v3 2.30GHz | 1x 8GB | RAID 500 | Open | 2x GbE | 1/2 | DVD R/W | 1x 750W | Std | Opt | Opt |
| 70D6001Sxx | 1x E5-2660 v3 2.60GHz | 1x 8GB | RAID 110i | Open | 2x GbE | 1/2 | DVD R/W | 1x 750W | Std | Opt | Opt |
| 70D6001Txx | 1x E5-2660 v3 2.60GHz | 1x 8GB | RAID 500 | Open | 2x GbE | 1/2 | DVD R/W | 1x 750W | Std | Opt | Opt |
| 70D6001Uxx | 1x E5-2630 v3 2.40GHz | 1x 8GB | RAID 710+CV | Open | 2x GbE | 1/2 | DVD R/W | 1x 750W | Std | Opt | Opt |
| 70D6001Vxx | 1x E5-2640 v3 2.60GHz | 1x 8GB | RAID 710+CV | Open | 2x GbE | 1/2 | DVD R/W | 1x 750W | Std | Opt | Opt |
| 70D6001Wxx | 1x E5-2650 v3 2.30GHz | 1x 8GB | RAID 710+CV | Open | 2x GbE | 1/2 | DVD R/W | 1x 750W | Std | Opt | Opt |
| 70D6001Xxx | 1x E5-2660 v3 2.60GHz | 1x 8GB | RAID 710+CV | Open | 2x GbE | 1/2 | DVD R/W | 1x 750W | Std | Opt | Opt |
| 70D60027xx | 1x E5-2623 v3 3.00GHz | 1x 8GB | RAID 110i | Open | 2x GbE | 1/2 | DVD R/W | 1x 550W | Std | Opt | Opt |
| 70D60028xx | 1x E5-2640 v3 2.60GHz | 1x 8GB | RAID 110i | Open | 2x GbE | 1/2 | DVD R/W | 1x 550W | Std | Opt | Opt |

| Model** | Processor | Memory | RAID | Drives | NIC | I/O slots | Optical | Power supply | TPM key | TSM key | SD Card |
|---------------|--------------------------|--------------------------|----------------|--------|-----------|--------------|------------|--------------|------------|------------|------------|
| 70D60029xx | 1x E5-2650 v3 2.30GHz | 1x 8GB | RAID 110i | Open | 2x GbE | 1/2 | DVD R/W | 1x 550W | Std | Opt | Opt |
| 70D6002Axx | 1x E5-2660 v3 2.60GHz | 1x 8GB | RAID 110i | Open | 2x GbE | 1/2 | DVD R/W | 1x 550W | Std | Opt | Opt |
| 70D60032xx | 1x E5-2640 v3 2.60GHz | 1x 8GB | RAID 110i | Open | 2x GbE | 1/2 | DVD R/W | 1x 750W | Std | Opt | Opt |
| 70D60033xx | 1x E5-2650 v3 2.30GHz | 1x 8GB | RAID 110i | Open | 2x GbE | 1/2 | DVD R/W | 1x 750W | Std | Opt | Opt |
| 70D60034xx | 1x E5-2660 v3 2.60GHz | 1x 8GB | RAID 110i | Open | 2x GbE | 1/2 | DVD R/W | 1x 750W | Std | Opt | Opt |
| Models with 8 | x 2.5-inch hot-swa | p drive bay | s | | | | | | | | |
| 70D8000Wxx* | 2x E5-2630 v3 2.40GHz | 1x 8GB+ 1x 16GB | RAID 710+CV | 1 TB† | 2x GbE | 2/2 | DVD ROM | 1x 750W | Std | Std | 8GB‡ |
| 70D8000Xxx* | 2x E5-2620 v3 2.40GHz | 1x 8GB | RAID 710+CV | 1 TB† | 2x GbE | 2/2 | DVD ROM | 1x 750W | Std | Std | 8GB‡ |
| 70D8000Yxx | 1x E5-2603 v3 1.60GHz | 1x 4GB | RAID 110i | Open | 2x GbE | 1/2 | DVD ROM | 1x 450W | Std | Opt | Opt |
| 70D80010xx | 1x E5-2603 v3 1.60GHz | 1x 8GB | RAID 110i | Open | 2x GbE | 1/2 | DVD ROM | 1x 450W | Std | Opt | Opt |
| 70D80011xx | 1x E5-2609 v3 1.90GHz | 1x 4GB | RAID 110i | Open | 2x GbE | 1/2 | DVD ROM | 1x 450W | Std | Opt | Opt |
| 70D80012xx | 1x E5-2609 v3 1.90GHz | 1x 8GB | RAID 110i | Open | 2x GbE | 1/2 | DVD ROM | 1x 450W | Std | Opt | Opt |
| 70D80013xx | 1x E5-2603 v3 1.60GHz | 1x 4GB | RAID 110i | Open | 2x GbE | 1/2 | DVD ROM | 1x 550W | Std | Opt | Opt |
| 70D80014xx | 1x E5-2603 v3 1.60GHz | 1x 8GB | RAID 110i | Open | 2x GbE | 1/2 | DVD ROM | 1x 550W | Std | Opt | Opt |
| 70D80015xx | 1x E5-2609 v3 1.90GHz | 1x 4GB | RAID 110i | Open | 2x GbE | 1/2 | DVD ROM | 1x 550W | Std | Opt | Opt |
| 70D80016xx | 1x E5-2609 v3 1.90GHz | 1x 8GB | RAID 110i | Open | 2x GbE | 1/2 | DVD ROM | 1x 550W | Std | Opt | Opt |
| 70D80017xx | 1x E5-2603 v3 1.60GHz | 1x 4GB | RAID 500 | Open | 2x GbE | 1/2 | DVD ROM | 1x 550W | Std | Opt | Opt |
| 70D80018xx | 1x E5-2603 v3 1.60GHz | 1x 8GB | RAID 500 | Open | 2x GbE | 1/2 | DVD ROM | 1x 550W | Std | Opt | Opt |
| 70D80019xx | 1x E5-2609 v3 1.90GHz | 1x 4GB | RAID 500 | Open | 2x GbE | 1/2 | DVD ROM | 1x 550W | Std | Opt | Opt |
| 70D8001Axx | 1x E5-2609 v3 1.90GHz | 1x 8GB | RAID 500 | Open | 2x GbE | 1/2 | DVD ROM | 1x 550W | Std | Opt | Opt |
| 70D8001Bxx | 1x E5-2620 v3 2.40GHz | 1x 8GB | RAID 110i | Open | 2x GbE | 1/2 | DVD ROM | 1x 550W | Std | Opt | Opt |
| 70D8001Cxx | 1x E5-2620 v3 2.40GHz | 1x 8GB | RAID 500 | Open | 2x GbE | 1/2 | DVD ROM | 1x 550W | Std | Opt | Opt |
| 70D8001Dxx | 1x E5-2630 v3 2.40GHz | 1x 8GB | RAID 110i | Open | 2x GbE | 1/2 | DVD ROM | 1x 550W | Std | Opt | Opt |
| 70D8001Exx | 1x E5-2630 v3 2.40GHz | 1x 8GB | RAID 500 | Open | 2x GbE | 1/2 | DVD ROM | 1x 550W | Std | Opt | Opt |
| 70D8001Fxx | 1x E5-2630 v3 2.40GHz | 1x 8GB | RAID 110i | Open | 2x GbE | 1/2 | DVD ROM | 1x 750W | Std | Opt | Opt |
| 70D8001Gxx | 1x E5-2630 v3 2.40GHz | 1x 8GB | RAID 500 | Open | 2x GbE | 1/2 | DVD ROM | 1x 750W | Std | Opt | Opt |

| Model** | Processor | Memory | RAID | Drives | NIC | I/O slots | Optical | Power supply | TPM key | TSM key | SD Card |
|------------|--------------------------|--------|----------------|--------|-----------|--------------|------------|--------------|------------|------------|------------|
| 70D8001Hxx | 1x E5-2640 v3 2.60GHz | 1x 8GB | RAID 110i | Open | 2x GbE | 1/2 | DVD ROM | 1x 750W | Std | Opt | Opt |
| 70D8001Jxx | 1x E5-2640 v3 2.60GHz | 1x 8GB | RAID 500 | Open | 2x GbE | 1/2 | DVD ROM | 1x 750W | Std | Opt | Opt |
| 70D8001Kxx | 1x E5-2650 v3 2.30GHz | 1x 8GB | RAID 110i | Open | 2x GbE | 1/2 | DVD ROM | 1x 750W | Std | Opt | Opt |
| 70D8001Lxx | 1x E5-2650 v3 2.30GHz | 1x 8GB | RAID 500 | Open | 2x GbE | 1/2 | DVD ROM | 1x 750W | Std | Opt | Opt |
| 70D8001Mxx | 1x E5-2660 v3 2.60GHz | 1x 8GB | RAID 110i | Open | 2x GbE | 1/2 | DVD ROM | 1x 750W | Std | Opt | Opt |
| 70D8001Nxx | 1x E5-2660 v3 2.60GHz | 1x 8GB | RAID 500 | Open | 2x GbE | 1/2 | DVD ROM | 1x 750W | Std | Opt | Opt |
| 70D8001Pxx | 1x E5-2630 v3 2.40GHz | 1x 8GB | RAID 710+CV | Open | 2x GbE | 1/2 | DVD ROM | 1x 750W | Std | Opt | Opt |
| 70D8001Qxx | 1x E5-2640 v3 2.60GHz | 1x 8GB | RAID 710+CV | Open | 2x GbE | 1/2 | DVD ROM | 1x 750W | Std | Opt | Opt |
| 70D8001Rxx | 1x E5-2650 v3 2.30GHz | 1x 8GB | RAID 710+CV | Open | 2x GbE | 1/2 | DVD ROM | 1x 750W | Std | Opt | Opt |
| 70D8001Sxx | 1x E5-2660 v3 2.60GHz | 1x 8GB | RAID 710+CV | Open | 2x GbE | 1/2 | DVD ROM | 1x 750W | Std | Opt | Opt |

^{**} xx in the model number as follows: AC=Argentina, CB=Chile, LD=Mexico

Refer to the Standard specifications section for information about standard features of the server.

Standard models - Brazil

The following table lists the models of the RD350 available in Brazil.

All models in this table have:

- Chassis intrusion switch standard on models with 3.5-inch drive bays (not included on models with 2.5-inch drive bays)
- Slides rail kit
- 3 year on-site warranty

Table 7. Models for Brazil

| Model | Processor | Memory | RAID | Drives | NIC | I/O slots | Optical | Power supply | TPM key | TSM key |
|---------------|---------------------------|------------|-----------------|--------------|-----------|--------------|------------|--------------|------------|------------|
| Models with 4 | x 3.5-inch hot-swap dr | ive bays (| all have the cl | nassis intru | sion swi | tch sta | ndard) | | • | |
| 70D6002BBN | 1x E5-2603 v3 1.60 GHz | 1x 8GB | RAID 110i | 1x 1TB† | 2x GbE | 1/2 | DVD R/W | 1x 550W | Std | Opt |
| 70D6002CBN | 1x E5-2609 v3 1.90 GHz | 1x 8GB | RAID 110i | 1x 1TB† | 2x GbE | 1/2 | DVD R/W | 1x 550W | Std | Opt |
| 70D6002DBN | 1x E5-2620 v3 2.40 GHz | 1x 8GB | RAID 110i | 1x 1TB† | 2x GbE | 1/2 | DVD R/W | 1x 550W | Std | Opt |
| 70D6002EBN | 1x E5-2623 v3 3.00 GHz | 1x 8GB | RAID 110i | 1x 1TB† | 2x GbE | 1/2 | DVD R/W | 1x 550W | Std | Opt |
| 70D6002FBN | 1x E5-2630 v3 2.40 GHz | 1x 8GB | RAID 110i | 1x 1TB† | 2x GbE | 1/2 | DVD R/W | 1x 550W | Std | Opt |

^{*} Mexico only

[†] Models include drive is 1 TB 6Gb SATA 7200 RPM HDD

[‡] Models include SD Card module and 1x 8 GB SD Card

| Model | Processor | Memory | RAID | Drives | NIC | I/O slots | Optical | Power supply | TPM key | TSM key |
|---------------|---------------------------|--------------|----------------|--------------|------------|--------------|------------|--------------|------------|------------|
| 70D6002GBN | 1x E5-2640 v3 2.60 GHz | 1x 8GB | RAID 110i | 1x 1TB† | 2x GbE | 1/2 | DVD R/W | 1x 550W | Std | Opt |
| 70D6002HBN | 1x E5-2650 v3 2.30 GHz | 1x 8GB | RAID 110i | 1x 1TB† | 2x GbE | 1/2 | DVD R/W | 1x 550W | Std | Opt |
| 70D6002JBN | 1x E5-2660 v3 2.60 GHz | 1x 8GB | RAID 110i | 1x 1TB† | 2x GbE | 1/2 | DVD R/W | 1x 550W | Std | Opt |
| 70D6002KBN | 1x E5-2630 v3 2.40 GHz | 1x 8GB | RAID 110i | 1x 1TB† | 2x GbE | 1/2 | DVD R/W | 1x 750W | Std | Opt |
| 70D6002LBN | 1x E5-2640 v3 2.60 GHz | 1x 8GB | RAID 110i | 1x 1TB† | 2x GbE | 1/2 | DVD R/W | 1x 750W | Std | Opt |
| 70D6002MBN | 1x E5-2650 v3 2.30 GHz | 1x 8GB | RAID 110i | 1x 1TB† | 2x GbE | 1/2 | DVD R/W | 1x 750W | Std | Opt |
| 70D6002NBN | 1x E5-2660 v3 2.60 GHz | 1x 8GB | RAID 110i | 1x 1TB† | 2x GbE | 1/2 | DVD R/W | 1x 750W | Std | Opt |
| 70D6002PBN | 1x E5-2603 v3 1.60 GHz | 1x 8GB | RAID 110i | 1x 1TB† | 2x GbE | 1/2 | DVD R/W | 2x 550W | Std | Opt |
| 70D6002QBN | 1x E5-2609 v3 1.90 GHz | 1x 8GB | RAID 110i | 1x 1TB† | 2x GbE | 1/2 | DVD R/W | 2x 550W | Std | Opt |
| 70D6002RBN | 1x E5-2620 v3 2.40 GHz | 1x 8GB | RAID 110i | 1x 1TB† | 2x GbE | 1/2 | DVD R/W | 2x 550W | Std | Opt |
| 70D6002SBN | 1x E5-2623 v3 3.00 GHz | 1x 8GB | RAID 110i | 1x 1TB† | 2x GbE | 1/2 | DVD R/W | 2x 550W | Std | Opt |
| 70D6002TBN | 1x E5-2630 v3 2.40 GHz | 1x 8GB | RAID 110i | 1x 1TB† | 2x GbE | 1/2 | DVD R/W | 2x 550W | Std | Opt |
| 70D6002UBN | 1x E5-2640 v3 2.60 GHz | 1x 8GB | RAID 110i | 1x 1TB† | 2x GbE | 1/2 | DVD R/W | 2x 550W | Std | Opt |
| 70D6002VBN | 1x E5-2650 v3 2.30 GHz | 1x 8GB | RAID 110i | 1x 1TB† | 2x GbE | 1/2 | DVD R/W | 2x 550W | Std | Opt |
| 70D6002WBN | 1x E5-2660 v3 2.60 GHz | 1x 8GB | RAID 110i | 1x 1TB† | 2x GbE | 1/2 | DVD R/W | 2x 550W | Std | Opt |
| 70D6002XBN | 1x E5-2630 v3 2.40 GHz | 1x 8GB | RAID 110i | 1x 1TB† | 2x GbE | 1/2 | DVD R/W | 2x 750W | Std | Opt |
| 70D6002YBN | 1x E5-2640 v3 2.60 GHz | 1x 8GB | RAID 110i | 1x 1TB† | 2x GbE | 1/2 | DVD R/W | 2x 750W | Std | Opt |
| 70D60030BN | 1x E5-2650 v3 2.30 GHz | 1x 8GB | RAID 110i | 1x 1TB† | 2x GbE | 1/2 | DVD R/W | 2x 750W | Std | Opt |
| 70D60031BN | 1x E5-2660 v3 2.60 GHz | 1x 8GB | RAID 110i | 1x 1TB† | 2x GbE | 1/2 | DVD R/W | 2x 750W | Std | Opt |
| Models with 8 | x 2.5-inch hot-swap d | rive bays (ı | none ship wit | th the chass | sis intrus | ion sw | itch) | • | | |
| 70D80023BN | 1x E5-2620 v3 2.40 GHz | 1x 16GB | RAID 500 | 2x 300GB‡ | 2x GbE | 1/2 | DVD R/W | 2x 550W | Opt | Opt |
| 70D80024BN | 1x E5-2620 v3 2.40 GHz | 1x 16GB | RAID 500 | 1x 600GB‡ | 2x GbE | 1/2 | DVD R/W | 2x 550W | Opt | Opt |
| 70D80025BN | 1x E5-2640 v3 2.60 GHz | 1x 16GB | RAID 500 | 2x 300GB‡ | 2x GbE | 1/2 | DVD R/W | 2x 550W | Opt | Opt |
| 70D80026BN | 1x E5-2640 v3 2.60 GHz | 1x 16GB | RAID 500 | 1x 600GB‡ | 2x GbE | 1/2 | DVD R/W | 2x 550W | Opt | Opt |
| 70D80027BN | 1x E5-2620 v3 2.40 GHz | 1x 16GB | RAID 710+CV | 2x 300GB‡ | 2x GbE | 1/2 | DVD R/W | 2x 550W | Opt | Opt |
| 70D80028BN | 1x E5-2620 v3 2.40 GHz | 1x 16GB | RAID 710+CV | 1x 600GB‡ | 2x GbE | 1/2 | DVD R/W | 2x 550W | Opt | Opt |

| Model | Processor | Memory | RAID | Drives | NIC | I/O slots | Optical | Power supply | TPM key | TSM key |
|------------|---------------------------|------------|----------------|--------------|-----------|--------------|------------|--------------|------------|------------|
| 70D80029BN | 1x E5-2640 v3 2.60 GHz | 1x 16GB | RAID 710+CV | 2x 300GB‡ | 2x GbE | 1/2 | DVD R/W | 2x 550W | Opt | Opt |
| 70D8002ABN | 1x E5-2640 v3 2.60 GHz | 1x 16GB | RAID 710+CV | 1x 600GB‡ | 2x GbE | 1/2 | DVD R/W | 2x 550W | Opt | Opt |

[†] Models include drive is 1 TB 6Gb SATA 7200 RPM HDD

Refer to the Standard specifications section for information about standard features of the server.

Processor options

The RD350 supports up to two Intel Xeon E5-2600 v3 series of processors. The following table lists the supported processor options. When two processors are installed, they must be identical.

Table 8. Processor options (TB = Turbo Boost, VT = Virtualization Technology, HT = Hyper-Threading Technology)

| Part number | Description | Memory speed | тв | VT | нт |
|-------------|---|-----------------|----|----|----|
| 4XG0F28848 | Lenovo ThinkServer RD350 Intel Xeon E5-2603 v3 (6C, 85W, 1.6GHz) Processor | 1600 MHz | N | Υ | N |
| 4XG0F28847 | Lenovo ThinkServer RD350 Intel Xeon E5-2609 v3 (6C, 85W, 1.9GHz) Processor | 1600 MHz | N | Υ | N |
| 4XG0F28846 | Lenovo ThinkServer RD350 Intel Xeon E5-2620 v3 (6C, 85W, 2.4GHz) Processor | 1866 MHz | Υ | Υ | Υ |
| 4XG0F28863 | Lenovo ThinkServer RD350 Intel Xeon E5-2623 v3 (4C, 105W, 3.0GHz) Processor | 1866 MHz | Υ | Υ | Υ |
| 4XG0F28845 | Lenovo ThinkServer RD350 Intel Xeon E5-2630 v3 (8C, 85W, 2.4GHz) Processor | 1866 MHz | Υ | Υ | Υ |
| 4XG0F28850 | Lenovo ThinkServer RD350 Intel Xeon E5-2630L v3 (8C, 55W, 1.8GHz) Processor | 1866 MHz | Υ | Υ | Υ |
| 4XG0F28844 | Lenovo ThinkServer RD350 Intel Xeon E5-2640 v3 (8C, 90W, 2.6GHz) Processor | 1866 MHz | Υ | Υ | Υ |
| 4XG0F28843 | Lenovo ThinkServer RD350 Intel Xeon E5-2650 v3 (10C, 105W, 2.3GHz) Processor | 2133 MHz | Υ | Υ | Υ |
| 4XG0F28849 | Lenovo ThinkServer RD350 Intel Xeon E5-2650L v3 (12C, 65W, 1.8GHz) Processor | 2133 MHz | Υ | Υ | Υ |
| 4XG0F28842 | Lenovo ThinkServer RD350 Intel Xeon E5-2660 v3 (10C, 105W, 2.6GHz) Processor | 2133 MHz | Υ | Υ | Υ |

Xeon E5-2600 v3 improves on the older generation of processors in the following ways:

- Maximum RD350 core count is increased from 10 to 12 cores per processor from the RD340.
- Single thread count is increased from 20 to 24.
- Maximum last level per-processor cache is increased from 25 MB to 30 MB.
- Intel Quick Path Interconnect speed increases from 8.0 GT/s to 9.6 GT/s.
- Supports DDR4 memory at up to 2133 MT/s.
- Supports Trusted Execution Technology (TX).
- Supports Advanced Encryption Standard Instruction Set.

Memory options

[‡] Drive is a 10K SAS drive (300 GB or 600 GB as stated)

The ThinkServer RD350 supports DDR4 memory. DDR4 memory offers many benefits over older generation DDR3 memory. DDR4 operates at a lower voltage than DDR3L (1.2V vs. 1.5V) and as a result, offers significant power savings. In addition, DDR4 memory has higher memory transfer speeds of up to 2133 MT/s, depending on the memory configuration.

Lenovo offers Registered DIMMs (RDIMM) and Load Reduced DIMMs (LR-DIMM) that use a buffer to reduce memory bus loading, which enables greater memory capacities to be achieved.

The following table lists the DDR4 memory options and ordering information.

2400 MHz memory support: the RD350 with Intel Xeon E5-2600 v3 processors supports both 2133 MHz and 2400 MHz memory options, however the 2400 MHz memory DIMMs will operate at speeds up to 2133 MHz.

Table 9. Memory Options

| Part number | Description | Maximum supported* |
|----------------|--|--------------------|
| 2400 MHz memo | ory options | |
| 4X70G88318 | Lenovo ThinkServer 8GB DDR4-2400MHz (1Rx4) RDIMM | 8 / 16 |
| 4X70G88319 | Lenovo ThinkServer 16GB DDR4-2400MHz (2Rx4) RDIMM | 8 / 16 |
| 4X70G88320 | Lenovo ThinkServer 32GB DDR4-2400MHz (2Rx4) RDIMM | 8 / 16 |
| 4X70G88321 | Lenovo ThinkServer 64GB DDR4-2400MHz (4Rx4) LRDIMM | 8 / 16 |
| 2133 MHz memo | ory options | |
| 4X70F28588 | Lenovo ThinkServer 4GB DDR4-2133MHz (1Rx8) RDIMM | 8 / 16 |
| 4X70F28589 | Lenovo ThinkServer 8GB DDR4-2133MHz (1Rx4) RDIMM | 8 / 16 |
| 4X70F28590 | Lenovo ThinkServer 16GB DDR4-2133MHz (2Rx4) RDIMM | 8 / 16 |
| 4X70G88311 | Lenovo ThinkServer 32GB DDR4-2133MHz (2Rx4) RDIMM | 8 / 16 |
| 4X70F28591 | Lenovo ThinkServer 32GB DDR4-2133MHz (4Rx4) LRDIMM | 8 / 16 |

^{*} Maximum supported with 1 processor / 2 processors installed

The server supports up to 8 DIMMs when one processor is installed and up to 16 DIMMs when two processors are installed. Each processor has four memory channels, and there are two DIMMs supported per channel. The server supports up to 1024 GB of memory at speeds up to 2133 MHz when fully populated. The actual memory speed in the system is determined as the lowest of the memory speed that is supported by the specific CPU or the maximum operating speeds for the memory configuration that is based on the number of DIMMs per channel.

ThinkServer engineering tested and validated system designs that support memory speeds beyond Intel's original plan, which provides benefits for workloads that require memory speed and density. Lenovo ThinkServer memory is fully supported up to the rated speeds that are listed in the following table.

Table 10. Memory maximums

| DIMMs per channel | RDIMM LR-DIMM | | | DIMM |
|-------------------|------------------|--------------------|------------------|------------------------|
| | Memory bus speed | Maximum capacity | Memory bus speed | Maximum capacity |
| 1 DPC | 2133 MHz | 256 GB (8x 32 GB) | 2133 MHz | 512 GB (8x 64 GB) |
| 2 DPC | 2133 MHz | 512 GB (16x 32 GB) | 2133 MHz | 1024 GB (16x 64 GB) |

Protection against data loss is provided through the following memory RAS features: ECC, Patrol and Demand Scrubbing, Sparing, Mirroring, and Lockstep Mode.

Configuration Guidelines

Memory can be configured to meet various needs and workloads subject to the following general rules:

- Mixing memory type (RDIMM, LRDIMM) is not supported.
- Mixing memory speeds (2400 MHz and 2133 MHz) is supported. 2400 MHz memory will operate at most at 2133 MHz.
- DIMM capacities and rank can be mixed.

When you are populating for the various RAS modes the following rules apply:

- If memory mirroring or lockstep is used, DIMMs must be installed in pairs (minimum of one pair per each CPU), and both DIMMs in a pair must be identical in type, size, and rank.
- If memory sparing is used, one rank of a DIMM in each populated channel is reserved as spare memory; therefore, Single Rank DIMMs cannot be used. DIMMs in a pair must be identical in type, size, and rank.

Memory Optimization

The memory subsystem can be optimized for various factors, including performance, capacity, or power consumption. Refer to the following guidelines when you are selecting memory options:

- Guidelines for maximum memory performance:
 - Use all available memory channels (four per processor, eight total per system).
 - Use identical DIMM populations in size and speed across channels.
 - Populate both processors with equal amounts of memory.
 - Use the same number of ranks that are populated per channel.
 - Have at least two ranks available on each channel.
- Guidelines for lowest memory power consumption:
 - Use fewer, higher capacity DIMMs. For example, a 8x 16 GB DIMM configuration often has lower power requirements than that of a 16x 8 GB DIMM configuration.
 - Populating more DIMMs per channel and the use of less channels (opposite of the previous guidance) reduces overall system power, but at the cost of significant performance reduction.

The following table provides guidelines for selecting memory configurations that are based on performance or capacity. For example, to achieve optimal 2133 MHz performance at a specific capacity, populate up to 16 DIMMs (up to 8 per CPU). To achieve the maximum memory capacity with the highest performance, populate up to 16 sockets with LRDIMMs.

Table 11. Memory Configuration Guidelines

| Desired system capacity | Number of processors | Number of DIMMs and size | Number of channels used | Recommended DIMM type | Operating frequency | Comments |
|-------------------------|----------------------|--------------------------|-------------------------|-----------------------|---------------------|---|
| 4GB | 1 CPU | 1x 4 GB | 1 channel | RDIMM | 2133 MHz | Minimum configuration for 1 CPU |
| 8GB | 1 CPU | 1x 8 GB | 1 channel | RDIMM | 2133 MHz | Cost optimized |
| 16GB | 1 CPU | 2x 8 GB | 2 channel | RDIMM | 2133 MHz | Cost optimized |
| 32GB | 1 CPU | 8x 4 GB | 4 channels | RDIMM | 2133 MHz | Best throughput |
| 64GB | 1 CPU | 8x 8 GB | 4 channels | RDIMM | 2133 MHz | with one CPU |
| 128GB | 1 CPU | 8x 1 6GB | 4 channels | RDIMM | 2133 MHz | 1 |
| 256GB | 1 CPU | 8x 32 GB | 4 channels | RDIMM | 2133 MHz | 1 |
| 256GB | 1 CPU | 8x 32 GB | 4 channels | RDIMM LRDIMM | 1866 MHz | Highest 1 CPU capacity |
| 32GB | 2 CPU | 8x 4 GB | 4 channels | RDIMM | 2133 MHz | Cost optimized |
| 64GB | 2 CPU | 16x 4 GB | 8 channels | RDIMM | 2133 MHz | Best throughput |
| 128GB | 2 CPU | 16x 8 GB | 8 channels | RDIMM | 2133 MHz | with two CPUs |
| 192GB | 2 CPU | 8x 8 GB + 8x 16 GB | 8 channels | RDIMM | 2133 MHz | |
| 256GB | 2 CPU | 16x 16 GB | 8 channels | RDIMM | 2133 MHz | |
| 512GB | 2 CPU | 16x 32 GB | 8 channels | RDIMM | 2133 MHz | Highest capacity at best throughput & latency |
| 1024 GB | 2 CPU | 16x 64 GB | 8 channels | LRDIMM | 2133 MHz | Highest capacity at best throughput & price |

Internal storage

The RD350 supports chassis configurations with either 2.5-inch drive bays or 3.5-inch drive bays. The RD350 also supports an optional SD Card module which installs into a dedicated slot on the system board and supports two SDHC cards.

The 2.5-inch chassis supports configurations with up to 8 hot-swap small form factor (2.5-inch) HDDs or SSDs. All 8 bays connected via one 8-drive backplane.



Figure 5. RD350 2.5-inch Drive Bay Chassis supporting 8 hot-swap drives

The 3.5-inch chassis supports configurations with up to 4 hot-swap HDDs or SSDs. All 4 bays connected via one 4-drive backplane.



Figure 6. RD350 3.5-inch Drive Bay Chassis supporting 4 hot-swap drives

Both 2.5-inch drive bay and 3.5-inch drive bay configurations also supports one slim Optical Disk Drive.

Controllers for internal storage

The RD350 supports the internal disk controllers and controller options. For the adapter-based controllers, the adapter is installed in PCIe slot 1.

Table 12. RAID controllers for internal storage

| Part number | Description | Maximum supported | Slots supported |
|----------------|--|-------------------|--------------------|
| Controller | | | |
| Embedded | ThinkServer RAID 110i controller | 1 | - |
| 4XB0G45758 | ThinkServer RD350,RD450 RAID 500 PCle Adapter | 1 | 1 |
| 4XB0G45760 | ThinkServer RD350,RD450 RAID 710 PCle Adapter | 1 | 1 |
| 4XC0G88834 | ThinkServer Gen5 RAID 500 PCIe Adapter | 1 | 1 |
| 4XC0G88836 | ThinkServer Gen 5 RAID 710 PCIe Adapter | 1 | 1 |
| Upgrades for t | he ThinkServer RAID 110i controller | | |
| 4XB0F28690 | ThinkServer RAID 110i RAID 5 Upgrade (hardware key) | 1 | - |
| Upgrades for t | he ThinkServer RAID 500 adapter | | |
| 4XB0G45759 | ThinkServer RD350,RD450 RAID 500 RAID 5 Upgrade | 1 | - |
| 4XC0G88835 | ThinkServer RAID 500 RAID 5 Upgrade | 1 | - |
| Upgrades for t | he ThinkServer RAID 710 adapter | | |
| 4XB0F28701 | ThinkServer RAID FastPath Key | 1 | - |
| 4XB0F28702 | ThinkServer RAID CacheCade Pro 2.0 Key | 1 | - |
| 4XB0G45761 | ThinkServer CacheVault Data Protection Upgrade II (SuperCap-based backup unit) | 1 | - |

The ThinkServer RAID 110i has the following specifications:

- Embedded RAID controller (LSI firmware stack) integrated into the Intel C610 PCH chipset
- Supports light workloads with low CPU utilization.
- Supports 6Gbps SATA HDDs and SATA SSDs only (no SAS support)
- RAID 0, 1, 10 standard
- RAID 5 support with optional upgrade key

Notes:

- RAID support only with 6 drives; remaining 2 drives (if installed) must be configured as single drives (AHCI mode)
- 2. Hypervisors such as ESXi, Xen, and Hyper-V do not support the RAID 110i

The ThinkServer RAID 500 has the following specifications:

- Based on the LSI MegaRAID SAS 9240-8i
- LSI SAS2008 chipset
- Two Mini-SAS SFF8087 connectors
- PCIe 2.0 x8 host interface
- Supports 6 Gbps SAS & SATA, HDDs & SSDs
- RAID 0, 1, 10
- RAID 5 and 50 with optional upgrade key that mounts on the adapter

The ThinkServer RAID 710 has the following specifications:

- Based on the LSI MegaRAID SAS 9270-8i
- LSI SAS2208 Dual-Core chipset
- Two Mini-SAS SFF8087 connectors
- 1 GB onboard cache
- PCle 3.0 x8 host interface
- Supports 6 Gbps SAS & SATA, HDDs & SSDs
- RAID 0, 1, 10, 5, 50, 6, 60 standard
- Optional CacheVault flash cache protection module
- Optional FastPath and CacheCade performance upgrades

Internal drive options

The following tables list the hard disk drive and solid-state drive options for the internal disk storage of the server.

- Table 13: 2.5-inch hot-swap 12 Gb SAS/SATA HDDs
- Table 14: 2.5-inch hot-swap 6 Gb SAS/SATA HDDs
- Table 15: 2.5-inch hot-swap 12 Gb SAS/SATA SSDs
- Table 16: 3.5-inch hot-swap 12 Gb SAS/SATA HDDs
- Table 17: 3.5-inch hot-swap 6 Gb SAS/SATA HDDs
- Table 18: 3.5-inch hot-swap 12 Gb SAS/SATA SSDs
- Table 19: 3.5-inch easy-swap 12 Gb SAS/SATA HDDs
- Table 20: 3.5-inch easy-swap 6 Gb SAS/SATA HDDs

Table 13. 2.5-inch hot-swap 12 Gb SAS/SATA HDDs

| Part number | Description | Maximum supported | | | | |
|-----------------|--|-------------------|--|--|--|--|
| 2.5-inch hot-sv | 2.5-inch hot-swap HDDs - 12 Gb SAS 10K | | | | | |
| 4XB0G88732 | ThinkServer Gen 5 2.5" 300GB 10K Enterprise SAS 12Gbps Hot Swap Hard Drive | 8 | | | | |
| 4XB0G88734 | ThinkServer Gen 5 2.5" 600GB 10K Enterprise SAS 12Gbps Hot Swap Hard Drive | 8 | | | | |
| 4XB0G88735 | ThinkServer Gen 5 2.5" 900GB 10K Enterprise SAS 12Gbps Hot Swap Hard Drive | 8 | | | | |
| 4XB0G88736 | ThinkServer Gen 5 2.5" 1.2TB 10K Enterprise SAS 12Gbps Hot Swap Hard Drive | 8 | | | | |
| 4XB0G88737 | ThinkServer Gen 5 2.5" 1.8TB 10K Enterprise SAS 12Gbps Hot Swap Hard Drive | 8 | | | | |
| 2.5-inch hot-sv | vap HDDs - 12 Gb SAS 15K | | | | | |
| 4XB0G88739 | ThinkServer Gen 5 2.5" 300GB 15K Enterprise SAS 12Gbps Hot Swap Hard Drive | 8 | | | | |
| 4XB0G88765 | ThinkServer Gen 5 2.5" 600GB 15K Enterprise SAS 12Gbps Hot Swap Hard Drive | 8 | | | | |

Table 14. 2.5-inch hot-swap 6 Gb SAS/SATA HDDs

| Part number | Description | Maximum supported |
|-----------------|---|-------------------|
| 2.5-inch hot-sv | vap HDDs - 6 Gb NL SATA | |
| 4XB0G45721 | ThinkServer Gen 5 2.5" 1TB 7.2K Enterprise SATA 6Gbps Hot Swap Hard Drive | 8 |
| 4XB0G88774 | ThinkServer Gen 5 2.5" 2TB 7.2K Enterprise SATA 6Gbps Hot Swap HardDrive | 8 |

Table 15. 2.5-inch hot-swap 12 Gb SAS/SATA SSDs

| Part number | Description | Maximum supported |
|-----------------|---|-------------------|
| 2.5-inch hot-sv | vap SSDs - 12 Gb SAS - Enterprise Mainstream (3-5 DWPD) | |
| 4XB0K12258 | ThinkServer 2.5" 400GB PM1635 Enterprise Mainstream 12Gb SAS Hot Swap Solid State Drive | 8 |
| 4XB0K12259 | ThinkServer 2.5" 800GB PM1635 Enterprise Mainstream 12Gb SAS Hot Swap Solid State Drive | 8 |
| 4XB0K12260 | ThinkServer 2.5" 1.6TB PM1635 Enterprise Mainstream 12Gb SAS Hot Swap Solid State Drive | 8 |

Table 16. 3.5-inch hot-swap 12 Gb SAS/SATA HDDs

| Part number | Description | Maximum supported | | | |
|-----------------|--|-------------------|--|--|--|
| 3.5-inch hot-sv | 3.5-inch hot-swap HDDs - 12 Gb SAS 15K | | | | |
| 4XB0G88740 | ThinkServer Gen 5 3.5" 300GB 15K Enterprise SAS 12Gbps Hot Swap Hard Drive | 4 | | | |
| 4XB0G88746 | ThinkServer Gen 5 3.5" 600GB 15K Enterprise SAS 12Gbps Hot Swap Hard Drive | 4 | | | |
| 3.5-inch hot-sv | vap HDDs - 12 Gb SAS 10K | | | | |
| 4XB0G88733 | ThinkServer Gen 5 3.5" 300GB 10K Enterprise SAS 12Gbps Hot Swap Hard Drive | 4 | | | |
| 4XB0G88761 | ThinkServer Gen 5 3.5" 600GB 10K Enterprise SAS 12Gbps Hot Swap Hard Drive | 4 | | | |
| 4XB0G88762 | ThinkServer Gen 5 3.5" 900GB 10K Enterprise SAS 12Gbps Hot Swap Hard Drive | 4 | | | |
| 4XB0G88763 | ThinkServer Gen 5 3.5" 1.2TB 10K Enterprise SAS 12Gbps Hot Swap Hard Drive | 4 | | | |
| 4XB0G88738 | ThinkServer Gen 5 3.5" 1.8TB 10K Enterprise SAS 12Gbps Hot Swap Hard Drive | 4 | | | |
| 3.5-inch hot-sv | wap HDDs - 12 Gb NL SAS | | | | |
| 4XB0G88730 | ThinkServer Gen 5 3.5" 2TB 7.2K Enterprise SAS 12Gbps Hot Swap Hard Drive (512e) | 4 | | | |
| 4XB0G88731 | ThinkServer Gen 5 3.5" 4TB 7.2K Enterprise SAS 12Gbps Hot Swap Hard Drive (512e) | 4 | | | |
| 4XB0G88715 | ThinkServer Gen 5 3.5" 6TB 7.2K Enterprise SAS 12Gbps HS HDD (512e) | 4 | | | |
| 4XB0K12254 | ThinkServer Gen 5 3.5" 8TB 7.2K Enterprise SAS 12Gbps Hot Swap Hard Drive (512e) | 4 | | | |
| 4XB0K12312 | ThinkServer Gen 5 3.5" 10TB 7.2K Enterprise SAS 12Gbps HS 512e HDD | 4 | | | |
| 4XB0K12270 | ThinkServer Gen5 3.5" 1TB 7.2K Enterprise SAS 12Gbps HS HDD (512n) | 4 | | | |
| 4XB0K12278 | ThinkServer Gen 5 3.5" 2TB 7.2K Enterprise SAS 12Gbps HS HDD (512n) | 4 | | | |
| 4XB0K12279 | ThinkServer Gen 5 3.5" 4TB 7.2K Enterprise SAS 12Gbps HS HDD (512n) | 4 | | | |

Table 17. 3.5-inch hot-swap 6 Gb SAS/SATA HDDs

| Part number | Description | Maximum supported |
|-----------------|---|-------------------|
| 3.5-inch hot-sv | vap HDDs - 6 Gb NL SATA | |
| 4XB0F28712 | ThinkServer Gen 5 3.5" 1TB 7.2K Enterprise SATA 6Gbps Hot Swap Hard Drive | 4 |
| 4XB0F28713 | ThinkServer Gen 5 3.5" 2TB 7.2K Enterprise SATA 6Gbps Hot Swap Hard Drive | 4 |
| 4XB0G45715 | ThinkServer Gen 5 3.5" 4TB 7.2K Enterprise SATA 6Gbps Hot Swap Hard Drive | 4 |
| 4XB0G88713 | ThinkServer Gen 5 3.5" 6TB 7.2K Enterprise SATA 6Gbps HS HDD | 4 |
| 4XB0K12255 | ThinkServer Gen 5 3.5" 8TB 7.2K Enterprise SATA 6Gbps HS HDD | 4 |
| 4XB0K12313 | ThinkServer Gen 5 3.5" 10TB 7.2K Enterprise SATA 6Gbps HS 512e HDD | 4 |
| 4XB0N68532 | ThinkServer Gen 5 3.5" 12TB 7.2K Enterprise SATA 6Gbps Hot Swap 512e HDD | 4 |

Table 18. 3.5-inch hot-swap 12 Gb SAS/SATA SSDs

| Part number | Description | Maximum supported |
|-----------------|---|-------------------|
| 3.5-inch hot-sv | vap SSDs - 12 Gb SAS - Enterprise Mainstream (3-5 DWPD) | |
| 4XB0K12261 | ThinkServer 3.5" 400GB PM1635 Enterprise Mainstream 12Gb SAS Hot Swap Solid State Drive | |
| 4XB0K12262 | ThinkServer 3.5" 800GB PM1635 Enterprise Mainstream 12Gb SAS HS SSD | 4 |
| 4XB0K12263 | ThinkServer 3.5" 1.6TB PM1635 Enterprise Mainstream 12Gb SAS Hot Swap Solid State Drive | 4 |

Table 19. 3.5-inch easy-swap 12 Gb SAS/SATA HDDs

| Part number | Description | Maximum supported |
|----------------|---|-------------------|
| 3.5-inch easy- | swap HDDs - 12 Gb NL SAS | |
| 4XB0K12290 | ThinkServer Gen 5 3.5" 2TB 7.2K Enterprise SAS 12Gbps EasySwap Hard Drive | 4 |
| 4XB0K12291 | ThinkServer Gen 5 3.5" 4TB 7.2K Enterprise SAS 12Gbps EasySwap Hard Drive | 4 |
| 4XB0K12292 | ThinkServer Gen 5 3.5" 6TB 7.2K Enterprise SAS 12Gbps EasySwap Hard Drive | 4 |

Table 20. 3.5-inch easy-swap 6 Gb SAS/SATA HDDs

| Part number | Description | Maximum supported |
|----------------|--|-------------------|
| 3.5-inch easy- | swap HDDs - 6 Gb NL SAS | |
| 4XB0K12286 | ThinkServer Gen 5 3.5" 1TB 7.2K Enterprise SAS 6Gbps EasySwap Hard Drive | 4 |
| 3.5-inch easy- | swap HDDs - 6 Gb NL SATA | |
| 4XB0F28708 | ThinkServer Gen 5 3.5" 1TB 7.2K Enterprise SATA 6Gbps Easy Swap Hard Drive | 4 |
| 4XB0F28709 | ThinkServer Gen 5 3.5" 2TB 7.2K Enterprise SATA 6Gbps Easy Swap Hard Drive | 4 |
| 4XB0K12314 | ThinkServer Gen 5 3.5" 10TB 7.2K Enterprise SATA 6Gbps EasySwap 512e HDD | 4 |
| 4XB0N68534 | ThinkServer Gen 5 3.5" 12TB 7.2K Enterprise SATA 6Gbps NHS 512e HDD | 4 |

SD Card storage options

The RD350 also supports SD memory cards, which can be used to boot the operating system. The RD350 supports two SD memory cards via an optional module that is connected to USB ports on the system board. SD cards can be configured redundantly by using the operating system. The SD cards are enabled via a USB port from the system board Platform Controller Hub (PCH), and do not require a RAID controller.

Table 21. SD Card options

| Part Number | Description |
|-------------|--|
| 4XF0G88933 | ThinkServer SDHC Flash Assembly Module (supports 2 SDHC cards) |
| 4X70F28592 | ThinkServer 8GB SD Card |
| 4X70F28593 | ThinkServer 32GB SD Card |

Internal backup units

The RD350 server does not support internal tape drive options or other internal backup units. However, it can be attached to the external tape drives using SAS or Fibre Channel connectivity

Optical drives

The RD350 server supports the optical drive options listed in the following table.

Table 22. Optical drives

| Part number | Description | Maximum supported |
|-------------|--|-------------------|
| 4XA0G88616 | 9.5mm Ultra-Slim SATA DVD RW | 1 |
| 4XA0G88617 | 9.5mm Ultra-Slim SATA DVD-ROM | 1 |
| 4XA0F28609 | ThinkServer RD350,RD450 Slim SATA DVD-RW Optical Disk Drive | 1 |
| 4XA0F28610 | ThinkServer RD350,RD450 Slim SATA DVD-ROM Optical Disk Drive | 1 |

I/O expansion options

The RD350 supports up to two PCIe slots, each on a riser card:

- Slot 1: Full height/half length, PCle 3.0 x16
- Slot 2: Low Profile, PCIe 3.0 x8 or PCIe 3.0 x16 (x16 slot requires the second processor to be installed)

If a RAID adapter is selected, it is installed in slot 1.

The locations of the PCIe slots are shown in the following figure.

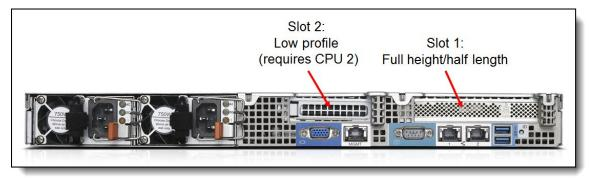


Figure 7. PCIe slot locations

Two riser cards are available for the RD350 as listed in the following table. The x16 riser card can be used in both slot 1 and slot 2 however, when the x16 riser is installed in slot 2, the second processor must be installed. The x8 riser card can be installed in slot 2 without requiring the second processor be installed. The x8 riser offers one PCle 3.0 x8 slot using a x16 mechanical connector.

Table 23. Riser card option

| Part number | Description | Maximum supported |
|----------------|---|-------------------|
| 4XF0G45896 | ThinkServer RD350 x16 PCle Riser 1 Kit One PCle 3.0 x16 slot (x16 mechanical) Can be used in either slot 1 or slot 2, however use in slot 2 requires second CPU | 2 |
| 4XC0G88823 | ThinkServer RD350 x8 PCle Riser Kit for single CPU One PCle 3.0 x8 slot (x16 mechanical) For use in slot 2 but does not require second CPU | 1 |

Network adapters

The RD350 supports two integrated Gigabit Ethernet ports controlled by a single integrated network interface controller (NIC):

- Based on the Intel i210 controller
- Two Gigabit Ethernet ports
- NIC Teaming (load balancing and failover)
- Port 1 supports NCSI to enable shared access to the management controller
- Supports Wake-on-LAN (WOL)
- Ethernet features:
 - Compliant with 1 Gb Ethernet IEEE 802.3, 802.3u, and 802.3ab PHY specifications
 - Integrated PHY for 10/100/1000 Mbps for multispeed, full, and half-duplex auto-negotiation
 - Automatic MDI crossover
 - IEEE 802.3x-compliant flow control support
 - IEEE 1588 protocol and 802.1AS time synchronization implementation
 - IEEE802.3az Energy Efficient Ethernet (EEE)
 - IEEE 802.1q Virtual Local Area Network (VLAN) tagging support
- Stateless offload and performance features:
 - TCP, IP, and User Datagram Protocol (UDP) checksum offload
 - TCP segmentation offload (TCO)
 - Large Send Offload (LSO)
 - Receive Side Scaling (RSS) and Transmit Side Scaling (TSS)
 - Message Signal Interrupt (MSI) and Message Signal Interrupt Extension (MSI-X) support
 - Support for jumbo frames up to 9600 bytes

Note: iSCSI offload and iSCSI boot are not supported

The following table lists additional supported network adapters.

Table 24. Network adapters

| Part number | Description | Maximum supported (1 CPU / 2 CPU) | | | |
|----------------|---|-----------------------------------|--|--|--|
| 1 Gb Ethernet | 1 Gb Ethernet | | | | |
| 4XC0F28730 | ThinkServer I350-T2 PCIe 1Gb 2 Port Base-T Ethernet Adapter by Intel | 2/2 | | | |
| 4XC0F28731 | ThinkServer I350-T4 PCIe 1Gb 4 Port Base-T Ethernet Adapter by Intel | 2/2 | | | |
| 10 Gb Etherne | t | | | | |
| 4XC0F28732 | ThinkServer X540-T2 PCIe 10Gb 2 Port Base-T Ethernet Adapter by Intel | 2/2 | | | |
| 4XC0F28733 | ThinkServer X520-SR2 PCle 10Gb 2 Port SFP+ Ethernet Adapter by Intel | 2/2 | | | |
| 4XC0F28734 | ThinkServer X520-DA2 PCIe 10Gb 2 Port SFP+ Ethernet Adapter by Intel | 2/2 | | | |
| 4XC0G88855 | ThinkServer X550-T1 PCIe 10Gb 1 Port Base-T Ethernet Adapter by Intel | 2/2 | | | |
| 4XC0G88856 | ThinkServer X550-T2 PCIe 10Gb 2 Port Base-T Ethernet Adapter by Intel | 2/2 | | | |
| 4XC0G88852 | ThinkServer X710-DA2 PCIe 10Gb 2 port Ethernet Adapter by Intel | 2/2 | | | |
| 4XC0G88854 | ThinkServer X710-DA4 PCle 10Gb 4 port Ethernet Adapter by Intel | 2/2 | | | |
| 4XC0F28735 | ThinkServer 10Gb Optical Module by Intel (for Intel SFP+ adapters) | 2 per card | | | |
| 4XC0F28736 | ThinkServer OCe14102-UX-L PCIe 10Gb 2 Port SFP+ CNA by Emulex | 2/2 | | | |
| 4XC0F28737 | ThinkServer 10Gb Optical Module by Emulex (for OCe 14102-UX) | 2 per card | | | |
| 4XC0F28724 | ThinkServer OCe14102-NX-L PCle10Gb 2 Port SFP+ Adapter by Emulex | 2/2 | | | |
| 40 Gb Ethernet | | | | | |
| 4XC0F28738 | ThinkServer OCe14401-UX-L PCIe 40Gb 1 Port QSFP+ CNA by Emulex | 2 | | | |
| 4XC0F28739 | ThinkServer 40Gb Optical Module by Emulex (for OCe14401-UX) | 1 per card | | | |

For more information, see the list of Product Guides in the Ethernet and IB adapters categories: https://lenovopress.com/servers/options/ethernet https://lenovopress.com/servers/options/infiniband

SAS adapters for external storage

The following table lists the supported SAS HBAs and RAID adapters..

Table 25. Supported SAS HBAs and RAID adapters

| Part number | Description | Maximum supported (1 / 2 CPU) | Slots supported (1 / 2 CPU) |
|---------------------------------------|--|-------------------------------------|-----------------------------------|
| SAS HBAs | | | |
| 4XB0F28703 | ThinkServer 9300-8e PCle 12Gb 8 Port External SAS Adapter by LSI | 2/2 | 1, 2 / 1, 2 |
| 4XB0G88714 | ThinkServer 8885e PCIe 12Gb SAS Adapter by PMC | 1/2 | 1 / 1, 2 |
| RAID controllers for external storage | | | |
| 4XB0F28699 | ThinkServer 9286CV-8e PCIe 6Gb 8 Port External SAS RAID Adapter by LSI | 1/2 | 1 / 1, 2 |
| Upgrades for the 9286CV-8e HBA | | | |
| 4XB0F28701 | ThinkServer RAID FastPath Key | 1 per card | - |
| 4XB0F28702 | ThinkServer RAID CacheCade Pro 2.0 Key | 1 per card | - |

The following table compares the features of the RAID controllers and HBAs.

Table 25. Features of RAID controllers and SAS HBAs

| Feature | 9286CV-8e | 9300-8e | 8885e |
|-----------------------------------|----------------------------|-------------------------------|-------------------------------|
| Adapter type | RAID controller | SAS HBA | SAS HBA |
| Part number | 4XB0F28699 | 4XB0F28703 | 4XB0G88727 |
| Form factor | Low profile | Low profile | Low profile |
| Controller chip | LSI SAS2208 | LSI SAS3008 | PMC PM8063 |
| Host interface | PCIe 3.0 x8 | PCIe 3.0 x8 | PCIe 3.0 x8 |
| Port interface | 6 Gbps SAS | 12 Gbps SAS | 12 Gbps SAS |
| Number of external ports | 8 | 8 | 8* |
| External port connectors | 2x Mini-SAS (SFF- 8088) | 2x Mini-SAS HD (SFF- 8644) | 2x Mini-SAS HD (SFF- 8644) |
| Drive interface | SAS, SATA | SAS, SATA | SAS, SATA |
| Drive type | HDD, SSD | HDD, SSD | HDD, SSD |
| Maximum number of devices | 240 | 1024 | 256 |
| Maximum number of expansion units | 8 | 8 | 8 |
| RAID levels | 0/1/10/5/50/6/60 | None | None |
| JBOD mode | No | Yes | Yes |
| Cache | 1 GB | None | 1 GB |
| CacheVault cache protection | Optional (4XB0G45761) | None | None |
| FastPath | Included | None | None |
| CacheCade Pro 2.0 | Optional (4XB0F28702) | None | None |

^{*} In addition to eight external ports, the ThinkServer 8885e adapter has eight internal ports.

Fibre Channel host bus adapters

The following table lists the supported Fibre Channel HBAs.

Table 26. FC host bus adapters

| Part number | Description | Maximum supported (1 / 2 CPU) | Slots supported (1 / 2 CPU) |
|----------------------|---|-------------------------------------|-----------------------------------|
| Fibre Channel | - 16 Gb | | |
| 4XB0F28705 | ThinkServer LPe16002B-M6-L PCIe 16Gb 2 Port Fibre Channel Adapter by Emulex | 1/2 | 1 / 1, 2 |
| 4XB0F28702 | ThinkServer LPe1600B-M6-L PCIe 16Gb 1 port Fibre Channel Adapter by Emulex | 2/2 | 1, 2 / 1, 2 |
| 4XC0F28745 | ThinkServer QLE2672 PCIe 16Gb 2 Port Fibre Channel Adapter by QLogic | 1/2 | 1 / 1, 2 |
| Fibre Channel - 8 Gb | | | |
| 4XB0F28704 | ThinkServer LPe16002B-M8-L PCIe 8Gb 2 Port Fibre Channel Adapter by Emulex | 1/2 | 1 / 1, 2 |
| 4XB0F28701 | ThinkServer LPe16000B-M8-L PCIe 8Gb 1 port Fibre Channel Adapter by Emulex | 2/2 | 1, 2 / 1, 2 |
| 0C19476 | ThinkServer LPe1250 Single Port 8Gb Fibre Channel HBA by Emulex | 2/2 | 1, 2 / 1, 2 |

For more information, see the list of Product Guides in the Host bus adapters category: https://lenovopress.com/servers/options/hba

PCle Flash Storage adapters

The RD350 currently does not support PCIe Flash Storage adapters.

GPU adapters

The RD350 currently does not support any GPU adapters.

Power supplies

Power supplies that are available for the RD350 are highly efficient with 80 Plus Platinum and Titanium supplies. Several power supply options are available and they can be selected to match the workload and configuration of the server for even greater efficiencies. All power supplies that are used in the RD350 are common across the ThinkServer next-generation server portfolio, which simplifies management across large installations.

Power supplies are auto-sensing and support both 110V and 220V AC power. In China only, the power supplies also support 240V DC. The power supplies feature a line-cord retention mechanism to prevent unintended disconnects.

The server ships with power cords.

The available power supply options for RD350 (including their operating characteristics, efficiency ratings and ordering information) are listed in the following table.

Table 27. Power supply options

| Part number | Power rating | 80 PLUS rating | Voltage range | Efficiency at rated load - 110V | | | Efficiency at rated load - 220V | | |
|----------------|--------------|----------------|-----------------|---------------------------------|---------------|---------------|---------------------------------|-----|------|
| | | | | 20% | 50% | 100% | 20% | 50% | 100% |
| 4X20G87845 | 450 W | Platinum | 100 - 240 AC | 90% | 92% | 89% | 90% | 94% | 91% |
| 4X20F28579 | 550 W | Platinum | 100-240 AC | 90% | 92% | 89% | 89% | 94% | 91% |
| 4X20F28575 | 750 W | Platinum | 100 - 240 AC | 90% | 92% | 89% | 90% | 94% | 91% |
| 4X20F28576 | 750 W | Titanium | 200 - 240 AC | No support | No support | No support | 94% | 96% | 91% |

Use the ThinkServer Power Planner to estimate power usage for a specific configuration: http://support.lenovo.com/us/en/downloads/ds101155

Configuration rules:

- 1 or 2 powers supplies are supported.
- If two power supplies are installed, they must be identical
- If two power supplies are installed, they form a redundant pair
- Both active-active and active-passive forms of redundancy are supported and they are configurable through IPMI (command-line interface)

Each power supply option ships standard with one power cable. Cables can be ordered if needed (see the following table).

Table 28. Power cables

| Part number | Description |
|-------------|---|
| 4X90F92964 | ThinkServer C13-C14 WW 250V 10A 1.8m Jumper Cord |
| 4X90F92965 | ThinkServer C13-NEMA_5-15P US 125V 10A 1.8m Power Cord |
| 4X90F92966 | ThinkServer C13-JIS_C8303 Japan 125V 7A 1.8m Power Cord |
| 4X90F92967 | ThinkServer C13-KSC_8305 Korea 250V 7A 1.8m Power Cord |
| 4X90F92968 | ThinkServer C13-CNS_690 Taiwan 125V 7A 1.8m Power Cord |
| 4X90F92969 | ThinkServer C13-IS_1293 India 250V 6A 1.8m Power Cord |
| 4X90F92970 | ThinkServer C13-BS_1363A UK 250V 10A 1.8m Power Cord |
| 4X90F92971 | ThinkServer C13-DK_2.5A Denmark 250V 10A 1.8m Power Cord |
| 4X90F92972 | ThinkServer C13-SEV_1011 Switzerland 250V 10A 1.8m Power Cord |
| 4X90F92973 | ThinkServer C13-SI_32 Israel 250V 10A 1.8m Power Cord |
| 4X90F92974 | ThinkServer C13-CEE_7.7 Europe 250V 10A 1.8m Power Cord |
| 4X90F92975 | ThinkServer C13-CE123_50 Italy 250V 10A 1.8m Power Cord |
| 4X90F92976 | ThinkServer C13-NRB_14136 Brazil 250V 10A 1.8m Power Cord |
| 4X90F92977 | ThinkServer C13-IRAM_2073 LA 250V 10A 1.8m Power Cord |
| 4X90F92978 | ThinkServer C13-SABS_164 South Africa 250V 6A 1.8m Power Cord |
| 4X90F92979 | ThinkServer C13-AS3112_3 ANZ 250V 10A 1.8m Power Cord |
| 4X90F92981 | ThinkServer C13-GB 1002 PRC 250v 10A 1.8m Power Cord |

Integrated virtualization

The RD350 offers an optional SD Card solution for operating systems. See section "SD Card storage options" for information.

Systems management

A significant factor in the total cost of a server's ownership is the processes that are used for administering the system hardware, software, and support over the life of the server. Lenovo's ThinkServer system management offerings are based on industry standards, which enable integration into existing IT environments. Lenovo's tools emphasize provisioning and operational management, which is a large portion of the system cost. Optional upgrades provide more management capabilities to optimize performance and usage of the servers.

Deployment

Embedded within every Lenovo next-generation ThinkServer system, ThinkServer Deployment Manager is a tools suite that provides a complete set of provisioning capabilities from a single interface. ThinkServer Deployment Manager automates many of the tasks that are associated with server provisioning, including hardware configuration, operating system deployment, device driver (for operating system installation), firmware updates, and server cloning. Because ThinkServer Deployment Manager is integrated into the UEFI pre-boot environment, the tools operate independently of the server and are available regardless of system's operational state. Formatting a system drive or reinstalling the operating system does not remove the tools, and there are no CDs or DVDs to retrieve or store, which affects user experience or productivity.

Remote Systems Management

ThinkServer System Manager (TSM) is Lenovo's integrated systems management technology is standard on all next-generation ThinkServer systems. TSM operates independently of the server. It provides hardware-based, out-of-band remote access and management to ThinkServer systems, regardless of the server's power state or the condition of the operating system.

TSM is a fully featured management solution that is built on open industry standards that can help reduce related IT expenses by increasing a server administrator's productivity. TSM provides important health and status information to systems administrators. It also enables administrators to remotely perform most functions that otherwise require a visit to the server.

TSM can be used as part of any server systems management infrastructure and is well-suited for customers who are deploying servers in remote branches, limited-access data centers, and where one-on one remote-control capability is required. Lenovo's design advancements address key system management concerns. In particular, TSM is a low-cost solution that supports heterogeneous environments, provides full remote management capability, and supports remote deployment.

TSM offers the following choices in management Ethernet connections that are configurable in BIOS or the TSM:

- Shared:
 - Port zero on any Ethernet AnyFabric mezzanine card is supported
 - VLANs supported to provide separation between in-band network and TSM
 - 10 Mbps maximum TSM bandwidth on 1 GbE mezzanine cards
 - 100 Mbps maximum TSM bandwidth on 10 GbE mezzanine cards
- Dedicated:
 - · Uses separate network port
 - Provides complete physical separation between Mezzanine 0 and TSM
 - 1 Gbps maximum TSM bandwidth

TSM provides the following key features:

- Remote server management through the following industry standard interfaces:
 - Secure HTML5 web browser GUI that is suitable for today's mobile devices and tablets
 - IPMI 2.0
 - DCMI 1.0
 - WS-MAN
 - SMASH-CLP
 - SNMP v3 (Gets only)
- A PowerShell CLI provides increased flexibility and scripting capabilities
- Automatic out-of-band notification and alerts from:
 - SNMP Traps
 - SMTP (email)
 - CIM indications
- Configurable via web and PowerShell CLI, IPMI, WS-Man, and SMASH-CLI interfaces

ThinkServer System Manager Premium, which is available as an optional hardware upgrade key, enables the following advanced features:

- A remote console that provides complete remote control of the server. A video viewer enables graphical console, keyboard, and mouse redirection of the server.
- Remote media capability that enables the attachment of local CD-ROMs, DVD-ROMs, USB mass storage devices, ISO images, and IMG images (which are created from local folders) to the remote server.
- Support for power monitoring and management with the separately available ThinkServer Energy
 Manager tool. Energy Manager is a stand-alone, web-based, power management console that
 enables you to observe, plan, and manage server power usage to decrease power and cooling
 needs, which helps to lower your total cost of ownership. Energy Manager uses TSM to capture real-

time power and temperature data from the ThinkServer system, which analyzes the data to optimize server power consumption and workload placement and provides controls to limit the maximum server power that is used.

The following table lists ThinkServer System Manager Premium ordering information.

Table 29. ThinkServer System Manager Premium

| Description | Part number | Maximum supported |
|--|-------------|-------------------|
| Lenovo ThinkServer System Manager Premium Module | 4XF0G45867 | 1 |

ThinkServer Energy Manager

Lenovo ThinkServer Energy Manager (TEM) provides power management for servers, which enables server density and data center capacity to be increased through use of power capping.

TEM is an agent-less, web-based console that tracks and analyzes real-time power usage and thermal data for servers and other supported devices in the data center. With this data, administrators can plan and manage server power and cooling. By using built-in intelligence, TEM identifies power usage trends, ideal power settings, and cooling analysis so that you can develop power-saving usage policies that adjust server power caps that are based on server utilization, business conditions, and power usage trends. When a user-defined power or temperature threshold is reached, an alert can be generated to inform you of the event. An emergency feature can automatically help maintain business continuity; when power outages or temperature events occur, TEM can dynamically cap power to shed load and distribute remaining power to servers that are prioritizing business-critical workloads.

With the ability to monitor, analyze, and control the power and cooling of Lenovo and non-Lenovo servers, TEM enables you to take control of power management and reduce operational costs.

A single TEM license is included with all next-generation servers with TSM Premium. Licenses are available for next-generation servers without TSM, selected fourth generation ThinkServer systems, and certain third-party servers via Node License Packs, as shown in the following table. Users of Lenovo Smart Grid can upgrade to TEM at no charge.

Table 30. ThinkServer System Manager Premium

| Part number | Description | Maximum supported |
|-------------|---|-------------------|
| 4L40E51621 | Lenovo ThinkServer Energy Manager Node License | 1 node |
| 4L40E51622 | Lenovo ThinkServer Energy Manager Node License Pack | 5 nodes |
| 4L40E51623 | Lenovo ThinkServer Energy Manager Node License Pack | 50 nodes |

ThinkServer Partner Pack for VMware vCenter

The Lenovo Partner Pack for vSphere vCenter Server provides detailed system information about Lenovo ThinkServer hosts in a VMware virtualized environment, including extended inventory and status information about processors, memory, fans, temperature sensors, and more. It also enables actions, such as starting a remote console or the Think Server Management Module (TMM) interface.

The Partner Pack integrates into vCenter by using the open plug-in architecture and allows "one pane of glass" management for the virtualized environment, so administrators can continue to use familiar tools.

Unlike options from other server providers, the Lenovo Partner Pack integrates into vCenter and does not require the installation of extra consoles or software.

ThinkServer Partner Pack for Microsoft System Center Operations Manager

Microsoft System Center Operations Manager (SCOM) is part of the Microsoft Systems Center suite and provides the operational management functions, such as health monitoring, performance data collection, and administrator-initiated or automated actions.

Implemented as a Management Pack for SCOM, the Partner Pack is integrated into SCOM by using the native Management Pack interface, which allows IT administrators to manage ThinkServer systems by using familiar tools and "one pane of glass" management.

The Lenovo Partner Pack for SCOM automatically discovers and provides detailed system information about the Lenovo ThinkServer managed servers, including component inventory and component and sensor status. The Partner Pack also enables actions, such as restarting or powering off the ThinkServer, accessing the Remote Desktop Console via RDP, and accessing the TMM interface.

The Partner Pack uses "In-Band" management to manage ThinkServer systems that are running Microsoft Windows Operating Systems with the System Center Agent installed.

Unlike options from other server providers, the Lenovo Partner Pack integrates into SCOM and does not require the installation of extra consoles or software.

Operating system support

The server supports the following operating systems:

- Citrix XenServer 6.5
- Citrix XenServer 6.5.1
- Microsoft Windows SBS 2011 Essentials
- Microsoft Windows SBS 2011 Premium Add-on
- Microsoft Windows SBS 2011 Standard
- Microsoft Windows Server 2008 R2 x64 with SP1
- Microsoft Windows Server 2012
- Microsoft Windows Server 2012 R2
- Microsoft Windows Server 2016
- Microsoft Windows Server, version 1709
- Red Hat Enterprise Linux 6.10 x64
- Red Hat Enterprise Linux 6.5 32-bit
- Red Hat Enterprise Linux 6.5 x64
- Red Hat Enterprise Linux 6.6 32-bit
- Red Hat Enterprise Linux 6.6 x64
- Red Hat Enterprise Linux 6.7 32-bit
- Red Hat Enterprise Linux 6.7 x64
- Red Hat Enterprise Linux 6.8 32-bit
- Red Hat Enterprise Linux 6.8 x64
- Red Hat Enterprise Linux 7.0
- Red Hat Enterprise Linux 7.1
- Red Hat Enterprise Linux 7.2
- Red Hat Enterprise Linux 7.3
- Red Hat Enterprise Linux 7.4
- Red Hat Enterprise Linux 7.5
- Red Hat Enterprise Linux 7.6
- Red Hat Enterprise Linux 7.7
- Red Hat Enterprise Linux 7.8
- Red Hat Enterprise Linux 7.9
- SUSE Linux Enterprise Server 11 x64 SP3
- SUSE Linux Enterprise Server 11 x64 SP4
- SUSE Linux Enterprise Server 11 x86 SP3
- SUSE Linux Enterprise Server 11 x86 SP4
- SUSE Linux Enterprise Server 12
- SUSE Linux Enterprise Server 12 SP1

- SUSE Linux Enterprise Server 12 SP2
- SUSE Linux Enterprise Server 12 SP3
- SUSE Linux Enterprise Server 12 SP4
- SUSE Linux Enterprise Server 12 Xen SP2
- SUSE Linux Enterprise Server 12 Xen SP3
- SUSE Linux Enterprise Server 12 Xen SP4
- VMware ESXi 5.1
- VMware ESXi 5.5 U2
- VMware ESXi 5.5 U3
- VMware ESXi 6.0
- VMware ESXi 6.0 U1
- VMware ESXi 6.0 U2
- VMware ESXi 6.0 U3
- VMware ESXi 6.5
- VMware ESXi 6.5 U1
- VMware ESXi 6.5 U2
- VMware ESXi 6.5 U3

Note: The use of embedded RAID (RAID 110i) is not supported by virtualization hypervisors, including VMware ESXi, Linux KVM, Xen, and Microsoft Hyper-V. AHCI mode (non-RAID) of the controller does support hypervisors, however.

For a complete list of supported, certified and tested operating systems, plus additional details and links to relevant web sites, see the Operating System Interoperability Guide:

https://lenovopress.com/osig#servers=rd350-e5-v3

Security

The RD350 supports the following security features.

Trusted Platform Module (TPM)

The RD350 provides an optional Trusted Platform Module (TPM) to securely store the passwords, certificates, and encryption keys that might be used to authenticate the platform. TPM is a hardware- based system security feature that supports Trusted Computing Group (TCG) 2.0 or 1.2 depending on the option selected. TPM supports Windows BitLocker Drive encryption, which is a Windows data protection feature. BitLocker uses the TPM to protect user data and to ensure that a Windows server was not tampered with.

The Trusted Platform Module ordering information is listed in the following table.

The table also lists the Trusted Cryptographic Module (TCM) which is the equivalent v1.2 component for use in China.

Table 31. Trusted Platform Module ordering information

| Part number | Description | Maximum supported |
|-------------|---|-------------------|
| 4XF0G88938 | Lenovo ThinkServer Trusted Platform Module v2.0 | 1 |
| 4XF0G45868 | ThinkServer Trusted Platform Module (v1.2) (not for use in China) | 1 |
| 4XF0G45869 | ThinkServer Gen 5 Trusted Cryptographic Module (China only) | 1 |

Chassis intrusion switch

The intrusion switch informs you that the server cover is not properly installed or closed by creating an event in the system event log (SEL). The following figure shows where the switch is installed.

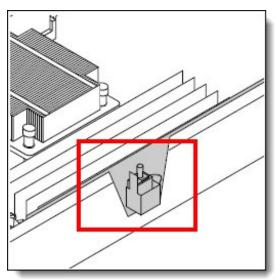


Figure 8. Chassis intrusion switch

Some models include the chassis switch and cable, as listed in the Standard Models sections of this document. For custom configurations, the SBB part number can be selected.

Table 32. Trusted Platform Module ordering information

| Part number | Description | Maximum supported |
|-------------|-----------------------------------|-------------------|
| SBB 0G16685 | Chassis Intrusion Cable for RD350 | 1 |

Rack installation

The RD350 supports sliding and static rails as listed in the following table. The rail systems are designed for toolless support, which enables ease of installation.

Table 33. Rack instllation options

| Part number | Description |
|-------------|------------------------|
| 4XF0G45871 | 4-Post Slide Rail Kit |
| 4XF0G45873 | 4-Post Static Rail Kit |
| 4XF0G45874 | Cable Management Arm |
| 4XF0G45876 | Cable Management Bar |

For keyboards and KVM console switches, see the KVM console options section.

The supported rail kits have the following specifications.

Table 34. Rail kit specifications

| Option name | Lenovo ThinkServer Gen 5 1U 4- Post Slide Rail Kit | Lenovo ThinkServer Gen 5 4-Post Static Rail Kit | |
|--|--|---|--|
| Option part number | 4XF0G45871 | 4XF0G45873 | |
| Supported servers | RD350 RD550 | RD350 RD450 RD550 RD650 | |
| Rail type | Ball bearing slide rail (with stop latches), toolless installation | Friction rail | |
| Supported rack type | Four-post Lenovo standard rack, complying with the International Electrotechnical Commission (IEC) standard | Four-post Lenovo standard rack, complying with the IEC standard | |
| Service on rack | Yes | No | |
| Cable management arm (CMA) or cable management bracket (CMB) support | СМА | СМВ | |
| 1U PDU support | Yes | Yes | |
| 0U PDU support | Limited support* | Limited support* | |
| Supported mounting holes (square) | Unthread square hole: 9.5 mm x 9.5 mm (0.37 inches x 0.37 inches) | Unthread square hole: 9.5 mm x 9.5 mm (0.37 inches x 0.37 inches) | |
| Supported mounting holes (round) | Unthread round hole: 7.1 mm (0.28 inches) in diameter | Unthread round hole: 7.1 mm (0.28 inches) in diameter | |
| Thickness of mounting flanges | 2 mm to 3.18 mm (0.08 to 0.125 inches) | 2 mm to 3.18 mm (0.08 to 0.125 inches) | |
| Distance between the front and rear mounting flanges | 460 to 900 mm (18.11 to 35.43 inches) | 610 to 900 mm (24 to 35.43 inches) | |
| Rail length (measured when mounted on the rack, starting from the front surface of the front mounting flange to the rear most point of the rail) | 840 mm (33.07 inches) | 728.1 mm (28.66 inches) | |

^{*} Notes on 0U PDU support:

• If you want to install the rail kit (option part number: 4XF0G45871, 4XF0G45872, or 4XF0G45873) and a 0U PDU into the same rack, the rack must meet the following height and depth requirements:

- 42U or higher
- At least 1200-mm (47.24-inch) deep if a CMA or CMB is to be installed
- For best performance, it is recommended that you install the rail kit (option part number: 4XF0G45871, 4XF0G45872, or 4XF0G45873) into a rack with a distance of 719 mm (28.3 inches) between the front and rear mounting flanges.

Physical, thermal and acoustic specifications

Dimensions and weight (approximate):

- Height: 43 mm (1.7 in)
- Width: 482 mm (19 in)
- Depth: 782 mm (30.8 in)
- · Weight:
 - Minimum configuration: 13 kg (28.7 lb)Maximum configuration: 19.1 kg (42.1 lb)

Thermal specifications are as follows:

- Operating ambient temperature: 10°C 35°C (50°F 95°F)
- Transit ambient temperature: -40°C +70°C (-40°F 158°F)
- Operating Humidity: 20 % 80 % RH, non-condensing
- Transit humidity: 8 % 90 % RH, non-condensing
- Operating altitude: 0 3048 m (0 10,000 ft)
- Transit altitude: 7620 m (25,000 ft)

Noise levels:

- Minimum configuration:
 - LWAd: 3.6 bels (Idle)/3.7 bels (Operating)
 - o m: 24.4 dB (Idle)/24.7 dB (Operating)
- Maximum configuration:
 - LWAd: 5.4 bels (Idle)/5.4 bels (Operating)
 - m: 39.4 dB (Idle)/39.4 dB (Operating)

Warranty options

The server has a three-year or one-year warranty (model dependent) with 24x7 standard call center support and 9x5 next business day onsite coverage. Lenovo offers services warranty maintenance upgrades and post-warranty maintenance agreements with a well-defined scope of services, including service hours, response time, and length of service coverage.

The Lenovo QuickPick tool helps locate compatible accessories and services and warranty information. Services offered may vary by geographic location. Access the tool via the following URL: http://lenovoguickpick.com

The following table explains warranty service definitions in more detail.

Table 35. Warranty service definitions

| Term | Description |
|-----------------------------|---|
| On-site service | A service technician will go to the client's location for equipment service. |
| 24x7x4 hour | A service technician is scheduled to arrive at the client's location within four hours after remote problem determination is completed. Lenovo provides service around the clock, every day, including Lenovo holidays. |
| 24x7x8 hour | A service technician is scheduled to arrive at the client's location within eight hours after remote problem determination is completed. Lenovo provides service around the clock, every day, including Lenovo holidays. |
| 9x5x4 hour | A service technician is scheduled to arrive at the client's location within four business hours after remote problem determination is completed. Lenovo provides service 8:00 am - 5:00 pm in the client's local time zone, Monday-Friday, excluding Lenovo holidays. For example, if a customer reports an incident at 3:00 pm on Friday, the technician will arrive by 10:00 am the following Monday. |
| 9x5 next business day | A service technician is scheduled to arrive at the client's location on the business day after remote problem determination is completed. Lenovo provides service 8:00 am - 5:00 pm in the client's local time zone, Monday - Friday, excluding Lenovo holidays. Calls received after 4:00 pm local time require an extra business day for service dispatch. |

The following Lenovo warranty service upgrades are available:

- Warranty and maintenance service upgrades:
 - Three, four, or five years of 9x5 or 24x7 service coverage
 - Onsite response time from next business day to 4 hour same-day
 - Warranty extension of up to 5 years
 - Post warranty extensions offered in 1-year increments
- Priority Technical Support

Lenovo's Priority Support Offering enhances our award-winning call center support to provide top priority queue assignment to specialized Lenovo technicians. Priority support accelerates call center troubleshooting to get your problems resolved quickly, and includes other value-added support for Lenovo provided software tools. Priority support can be purchased stand alone to match the base warranty of your system or in convenient bundles with our same-day response services.

• Keep Your Drive Multi-Drive

Lenovo's Keep Your Drive Multi-Drive service is a multi-drive hard drive retention offering that ensures your data is always under your control, regardless of the number of hard drives that are installed in your Lenovo server. In the unlikely event of a hard drive failure, you retain possession of your hard drive while Lenovo replaces the failed drive part. Your data stays safely on your premises, in your hands. Keep Your Drive Multi-Drive covers multiple drives and multiple failures with one service offering at one value price. This service can be purchased stand-alone to match the base warranty of your system or in convenient bundles with our same-day response services.

Regulatory compliance

The server conforms to the following regulations:

- Energy Star 2.0 (excluding the 450W power supply unit)
- FCC class A: USA FCC 47 CFR Part 15-Subpart B; ANSI C63.4
- ICES class A: Canada ICES-003 Issue 5
- CB
- UL/cTUVus
- Germany GS
- Russia EAC
- Argentina AR-S
- Mexico NOM
- EU CE: EN55022; EN55024; EN61000-3-2; EN61000-3-3;
- International: CISPR22; CISPR 24
- Brazil (voluntary)
- China CCC: GB 9254
- CECP
- CELP
- Green Guard

External drive enclosures

The server supports attachment to external drive enclosures using a RAID controller with external ports or a SAS host bus adapter. Adapters supported by the server are listed in the SAS adapters for external storage section.

The following table lists the 6 Gbps SAS external drive enclosures that are offered by Lenovo that can be used with the server for storage expansion.

Table 36. E1012 and E1024 external drive enclosure models

| Part number | Description |
|----------------|---|
| 64111B1 | Lenovo Storage E1012 LFF Disk Expansion Single SAS IO Module, Rail Kit, 9x5 NBD |
| 64111B2 | Lenovo Storage E1012 LFF Disk Expansion Dual SAS IO Module, Rail Kit, 9x5 NBD |
| 64111B3 | Lenovo Storage E1024 SFF Disk Expansion Single SAS IO Module, Rail Kit, 9x5 NBD |
| 64111B4 | Lenovo Storage E1024 SFF Disk Expansion Dual SAS IO Module, Rail Kit, 9x5 NBD |

For details about supported drives and cables for the Lenovo Storage E1012 and E1024, see the Lenovo Press Product Guide:

http://lenovopress.com/lp0043

The following table lists the 12 Gbps SAS external drive enclosures offered by Lenovo that can be used with the server for storage expansion.

Note: Information provided in this section is for ordering reference purposes only. For the operating system and adapter support details, refer to the interoperability matrix for a particular storage enclosure that can be found on the Lenovo Data Center Support web site:

http://datacentersupport.lenovo.com

Table 37. External drive enclosures

| Part number | | r | |
|---|-----------|---------|---------|
| Description | Worldwide | Japan | PRC |
| Lenovo Storage D1212 LFF Disk Expansion with Dual SAS IO Modules | 4587A11 | 4587A1J | 4587A1C |
| enovo Storage D1224 SFF Disk Expansion with Dual SAS IO Modules 4587A31 4587A3J 4587A | | 4587A3C | |
| Lenovo Storage D3284 4TB x 84 HD Expansion Enclosure | 641311F | | |
| Lenovo Storage D3284 6TB x 84 HD Expansion Enclosure | 641312F | | |
| Lenovo Storage D3284 8TB x 84 HD Expansion Enclosure | 641313F | | |
| Lenovo Storage D3284 10TB x 84 HD Expansion Enclosure | 641314F | | |

For details about supported drives, adapters, and cables, see the following Lenovo Press Product Guides:

- Lenovo Storage D1212 and D1224 http://lenovopress.com/lp0512
- Lenovo Storage D3284 http://lenovopress.com/lp0513

External storage systems

Lenovo offers the ThinkSystem DE Series and ThinkSystem DM Series external storage systems for high-performance storage. See the DE Series and DM Series product guides for specific controller models, expansion enclosures and configuration options:

- ThinkSystem DE Series Storage https://lenovopress.com/storage/thinksystem/de-series#rt=product-guide
- ThinkSystem DM Series Storage https://lenovopress.com/storage/thinksystem/dm-series#rt=product-guide

External backup units

The following table lists the external backup options that are offered by Lenovo.

Table 38. External backup options

| Part number | Description | |
|-------------------------------|---|--|
| External RDX USB drives | | |
| 4T27A10725 | ThinkSystem RDX External USB 3.0 Dock | |
| External SAS tap | pe backup drives | |
| 6160S6E | IBM TS2260 Tape Drive Model H6S | |
| 6160S7E | IBM TS2270 Tape Drive Model H7S | |
| 6160S8E | IBM TS2280 Tape Drive Model H8S | |
| External SAS tap | pe backup autoloaders | |
| 6171S5R | IBM TS2900 Tape Autoloader w/LTO5 HH SAS | |
| 6171S6R | IBM TS2900 Tape Autoloader w/LTO6 HH SAS | |
| 6171S7R | IBM TS2900 Tape Autoloader w/LTO7 HH SAS | |
| External tape ba | ckup libraries | |
| 6741A1F | IBM TS4300 3U Tape Library-Base Unit | |
| 6741A3F | IBM TS4300 3U Tape Library-Expansion Unit | |
| Full High 8 Gb F | ibre Channel for TS4300 | |
| 01KP954 | LTO 8 FH Fibre Channel Drive | |
| 01KP938 | LTO 7 FH Fibre Channel Drive | |
| 01KP935 | LTO 6 FH Fibre Channel Drive | |
| Half High 8 Gb F | Fibre Channel for TS4300 | |
| 01KP952 | LTO 8 HH Fibre Channel Drive | |
| 01KP936 | LTO 7 HH Fibre Channel Drive | |
| 01KP933 | LTO 6 HH Fibre Channel Drive | |
| Half High 6 Gb SAS for TS4300 | | |
| 01KP953 | LTO 8 HH SAS Drive | |
| 01KP937 | LTO 7 HH SAS Drive | |
| 01KP934 | LTO 6 HH SAS Drive | |

For more information, see the list of Product Guides in the Backup units category: https://lenovopress.com/servers/options/backup

Fibre Channel SAN switches

Lenovo offers the ThinkSystem DB Series of Fibre Channel SAN switches and directors for high-performance storage expansion. See the DB Series product guides for models and configuration options:

• ThinkSystem DB Series SAN Switches and Directors: https://lenovopress.com/storage/switches/rack#rt=product-guide

Uninterruptible power supply units

The following table lists the uninterruptible power supply (UPS) units that are offered by Lenovo.

Table 39. Uninterruptible power supply units

| Part number | Description |
|----------------|--|
| 55941AX | RT1.5kVA 2U Rack or Tower UPS (100-125VAC) |
| 55941KX | RT1.5kVA 2U Rack or Tower UPS (200-240VAC) |
| 55942AX | RT2.2kVA 2U Rack or Tower UPS (100-125VAC) |
| 55942KX | RT2.2kVA 2U Rack or Tower UPS (200-240VAC) |
| 55943AX | RT3kVA 2U Rack or Tower UPS (100-125VAC) |
| 55943KX | RT3kVA 2U Rack or Tower UPS (200-240VAC) |
| 55945KX | RT5kVA 3U Rack or Tower UPS (200-240VAC) |
| 55946KX | RT6kVA 3U Rack or Tower UPS (200-240VAC) |
| 55948KX | RT8kVA 6U Rack or Tower UPS (200-240VAC) |
| 55949KX | RT11kVA 6U Rack or Tower UPS (200-240VAC) |
| 55948PX | RT8kVA 6U 3:1 Phase Rack or Tower UPS (380-415VAC) |
| 55949PX | RT11kVA 6U 3:1 Phase Rack or Tower UPS (380-415VAC) |
| 55943KT† | ThinkSystem RT3kVA 2U Standard UPS (200-230VAC) (2x C13 10A, 2x GB 10A, 1x C19 16A outlets) |
| 55943LT† | ThinkSystem RT3kVA 2U Long Backup UPS (200-230VAC) (2x C13 10A, 2x GB 10A, 1x C19 16A outlets) |
| 55946KT† | ThinkSystem RT6kVA 5U UPS (200-230VAC) (2x C13 10A outlets, 1x Terminal Block output) |
| 5594XKT† | ThinkSystem RT10kVA 5U UPS (200-230VAC) (2x C13 10A outlets, 1x Terminal Block output) |

[†] Only available in China and countries in the Asia Pacific region.

For more information, see the list of Product Guides in the UPS category: https://lenovopress.com/servers/options/ups

Power distribution units

The following table lists the power distribution units (PDUs) that are offered by Lenovo.

Table 40. Power distribution units

| Part number | Description | | |
|--------------|---|--|--|
| 0U Basic PDU | s | | |
| 00YJ776 | 0U 36 C13/6 C19 24A/200-240V 1 Phase PDU with NEMA L6-30P line cord | | |
| 00YJ777 | 0U 36 C13/6 C19 32A/200-240V 1 Phase PDU with IEC60309 332P6 line cord | | |
| 00YJ778 | 0U 21 C13/12 C19 32A/200-240V/346-415V 3 Phase PDU with IEC60309 532P6 line cord | | |
| 00YJ779 | 0U 21 C13/12 C19 48A/200-240V 3 Phase PDU with IEC60309 460P9 line cord | | |
| Switched and | Switched and Monitored PDUs | | |
| 00YJ780 | 0U 20 C13/4 C19 Switched and Monitored 32A/200-240V/1Ph PDU w/ IEC60309 332P6 line cord | | |
| 00YJ781 | 0U 20 C13/4 C19 Switched and Monitored 24A/200-240V/1Ph PDU w/ NEMA L6-30P line cord | | |
| 00YJ782 | 0U 18 C13/6 C19 Switched / Monitored 32A/200-240V/346-415V/3Ph PDU w/ IEC60309 532P6 cord | | |

| 46M4002* 1U 9 C19/3 C13 Switched and Monitored DPI PDU (without line cord) 46M4003* 1U 9 C19/3 C13 Switched and Monitored 60A 3 Phase PDU with IEC 309 3P+Gnd line cord 46M4004* 1U 12 C13 Switched and Monitored 60A 3 Phase PDU with IEC 309 3P+Gnd line cord 46M4005* 1U 12 C13 Switched and Monitored 60A 3 Phase PDU with IEC 309 3P+Gnd line cord 46M4005* 1U 12 C13 Switched and Monitored 60A 3 Phase PDU with IEC 309 3P+Gnd line cord 46M4005* 1U 12 C13 Switched and Monitored 60A 3 Phase PDU with IEC 309 3P+Gnd line cord 46M4005* Ultra Density Enterprise PDUS (9x IEC 320 C13 + 3x IEC 320 C19 outlets) 71762NX Ultra Density Enterprise C19/C13 PDU Module (without line cord) 71763NU Ultra Density Enterprise C19/C13 PDU 60A/208V/3ph with IEC 309 3P+Gnd line cord C13 Enterprise PDUS (12x IEC 320 C13 outlets) 39M2816 DPI C13 Enterprise PDU+ (without line cord) 39Y8941 DPI Single Phase C13 Enterprise PDU (without line cord) 719 Enterprise PDUS (6x IEC 320 C19 outlets) 39Y8948 DPI Single Phase C19 Enterprise PDU with IEC 309 3P+G (208 V) fixed line cord 719 Enterprise PDUS (3x IEC 320 C19 outlets) 719 Single Phase C19 Enterprise PDU with IEC 309 3P+G (208 V) fixed line cord 719 Single PDUS (3x IEC 320 C19 outlets) 719 DPI 30amp/125V Front-end PDU with NEMA L5-30P line cord 719 Single PDUS (3x IEC 320 C19 outlets) 719 DPI 30amp/250V Front-end PDU with IEC 309 2P+Gnd line cord 719 Single PDUS (6x NEMA 5-15R outlets) 719 DPI 60amp/250V Front-end PDU with IEC 309 2P+Gnd line cord 719 DPI 60amp/250V Front-end PDU with IEC 309 2P+Gnd line cord 719 DPI 60amp/250V Front-end PDU with IEC 309 2P+Gnd line cord 719 DPI 50amp/250V Front-end PDU with IEC 309 2P+Gnd line cord 719 DPI 50amp/250V Front-end PDU with IEC 309 2P+Gnd line cord 719 DPI 50amp/250V Front-end PDU with IEC 309 2P+Gnd line cord 719 DPI 50amp/250V Front-end PDU with IEC 309 2P+Gnd line cord 719 DPI 50amp/250V Front-end PDU with IEC 309 2P+Gnd line cord | Part number | Description |
|---|-----------------|--|
| 46M4003* 1U 9 C19/3 C13 Switched and Monitored 60A 3 Phase PDU with IEC 309 3P+Gnd line cord 46M4004* 1U 12 C13 Switched and Monitored DPI PDU (without line cord) 46M4005* 1U 12 C13 Switched and Monitored 60A 3 Phase PDU with IEC 309 3P+Gnd line cord Ultra Density Enterprise PDUs (9x IEC 320 C13 + 3x IEC 320 C19 outlets) 71762NX Ultra Density Enterprise C19/C13 PDU Module (without line cord) 71763NU Ultra Density Enterprise C19/C13 PDU 60A/208V/3ph with IEC 309 3P+Gnd line cord C13 Enterprise PDUs (12x IEC 320 C13 outlets) 39M2816 DPI C13 Enterprise PDU+ (without line cord) 39Y8941 DPI Single Phase C13 Enterprise PDU (without line cord) C19 Enterprise PDUs (6x IEC 320 C19 outlets) 39Y8948 DPI Single Phase C19 Enterprise PDU with IEC 309 3P+G (208 V) fixed line cord Front-end PDUs (3x IEC 320 C19 outlets) 39Y8939 DPI 30amp/125V Front-end PDU with NEMA L5-30P line cord 39Y8939 DPI 30amp/250V Front-end PDU with NEMA L6-30P line cord 39Y8934 DPI 32amp/250V Front-end PDU with IEC 309 2P+Gnd line cord 39Y8935 DPI 60amp/250V Front-end PDU with IEC 309 2P+Gnd line cord 39Y8930 DPI 60amp/250V Front-end PDU with IEC 309 2P+Gnd line cord 39Y8930 DPI 60amp/250V Front-end PDU with IEC 309 2P+Gnd line cord 39Y8930 DPI 60amp/250V Front-end PDU with IEC 309 2P+Gnd line cord 39Y8930 DPI 60amp/250V Front-end PDU with IEC 309 2P+Gnd line cord 39Y8930 DPI 60amp/250V Front-end PDU with IEC 309 2P+Gnd line cord 39Y8930 DPI 60amp/250V Front-end PDU with IEC 309 2P+Gnd line cord 40K9611 DPI 32a Line Cord (IEC 309 3P+N+G) 40K9612 DPI 32a Line Cord (IEC 309 P+N+G) | 00YJ783 | 0U 12 C13/12 C19 Switched and Monitored 48A/200-240V/3Ph PDU w/ IEC60309 460P9 line cord |
| 46M4004* 1U 12 C13 Switched and Monitored DPI PDU (without line cord) 46M4005* 1U 12 C13 Switched and Monitored 60A 3 Phase PDU with IEC 309 3P+Gnd line cord Ultra Density Enterprise PDUs (9x IEC 320 C13 + 3x IEC 320 C19 outlets) 71762NX Ultra Density Enterprise C19/C13 PDU Module (without line cord) 71763NU Ultra Density Enterprise C19/C13 PDU 60A/208V/3ph with IEC 309 3P+Gnd line cord C13 Enterprise PDUs (12x IEC 320 C13 outlets) 39M2816 DPI C13 Enterprise PDU+ (without line cord) DPI Single Phase C13 Enterprise PDU (without line cord) C19 Enterprise PDUs (6x IEC 320 C19 outlets) 39Y8948 DPI Single Phase C19 Enterprise PDU (without line cord) 39Y8923 DPI 60A 3 Phase C19 Enterprise PDU with IEC 309 3P+G (208 V) fixed line cord Front-end PDUs (3x IEC 320 C19 outlets) 39Y8938 DPI 30amp/125V Front-end PDU with NEMA L5-30P line cord 39Y8939 DPI 30amp/25V Front-end PDU with NEMA L6-30P line cord 39Y8934 DPI 32amp/250V Front-end PDU with IEC 309 2P+Gnd line cord 39Y8939 DPI 60amp/250V Front-end PDU with IEC 309 2P+Gnd line cord 39Y8930 DPI 63amp/250V Front-end PDU with IEC 309 2P+Gnd line cord 39Y8930 DPI 63amp/250V Front-end PDU with IEC 309 2P+Gnd line cord 39Y8935 DPI 63amp/250V Front-end PDU with IEC 309 2P+Gnd line cord NEMA PDUs (6x NEMA 5-15R outlets) 39Y8905 DPI 100-127V PDU with Fixed NEMA L5-15P line cord 40K9611 DPI 32a Line Cord (IEC 309 3P+N+G) 40K9612 DPI 32a Line Cord (IEC 309 P+N+G) | 46M4002* | 1U 9 C19/3 C13 Switched and Monitored DPI PDU (without line cord) |
| 46M4005* 1U 12 C13 Switched and Monitored 60A 3 Phase PDU with IEC 309 3P+Gnd line cord Ultra Density Enterprise PDUs (9x IEC 320 C13 + 3x IEC 320 C19 outlets) 71762NX Ultra Density Enterprise C19/C13 PDU Module (without line cord) 71763NU Ultra Density Enterprise C19/C13 PDU 60A/208V/3ph with IEC 309 3P+Gnd line cord C13 Enterprise PDUs (12x IEC 320 C13 outlets) 39M2816 DPI C13 Enterprise PDU+ (without line cord) DPI Single Phase C13 Enterprise PDU (without line cord) C19 Enterprise PDUs (6x IEC 320 C19 outlets) 39Y8948 DPI Single Phase C19 Enterprise PDU (without line cord) DPI 60A 3 Phase C19 Enterprise PDU with IEC 309 3P+G (208 V) fixed line cord Front-end PDUs (3x IEC 320 C19 outlets) 39Y8938 DPI 30amp/125V Front-end PDU with NEMA L5-30P line cord 39Y8939 DPI 30amp/250V Front-end PDU with NEMA L6-30P line cord 39Y8934 DPI 32amp/250V Front-end PDU with IEC 309 2P+Gnd line cord 39Y8934 DPI 60amp/250V Front-end PDU with IEC 309 2P+Gnd line cord 39Y8935 DPI 63amp/250V Front-end PDU with IEC 309 2P+Gnd line cord NEMA PDUs (6x NEMA 5-15R outlets) DPI 60 3PY8905 DPI 100-127V PDU with Fixed NEMA L5-15P line cord Line cords for PDUs that ship without a line cord 40K9611 DPI 32a Line Cord (IEC 309 3P+N+G) 40K9612 DPI 32a Line Cord (IEC 309 P+N+G) | 46M4003* | 1U 9 C19/3 C13 Switched and Monitored 60A 3 Phase PDU with IEC 309 3P+Gnd line cord |
| Ultra Density Enterprise PDUs (9x IEC 320 C13 + 3x IEC 320 C19 outlets) 71762NX Ultra Density Enterprise C19/C13 PDU Module (without line cord) 71763NU Ultra Density Enterprise C19/C13 PDU 60A/208V/3ph with IEC 309 3P+Gnd line cord C13 Enterprise PDUs (12x IEC 320 C13 outlets) 39M2816 DPI C13 Enterprise PDU+ (without line cord) 39Y8941 DPI Single Phase C13 Enterprise PDU (without line cord) C19 Enterprise PDUs (6x IEC 320 C19 outlets) 39Y8948 DPI Single Phase C19 Enterprise PDU (without line cord) 39Y8923 DPI 60A 3 Phase C19 Enterprise PDU with IEC 309 3P+G (208 V) fixed line cord Front-end PDUs (3x IEC 320 C19 outlets) 39Y8938 DPI 30amp/125V Front-end PDU with NEMA L5-30P line cord 39Y8939 DPI 30amp/250V Front-end PDU with NEMA L6-30P line cord 39Y8934 DPI 32amp/250V Front-end PDU with IEC 309 2P+Gnd line cord 39Y8935 DPI 60amp/250V Front-end PDU with IEC 309 2P+Gnd line cord 39Y8935 DPI 63amp/250V Front-end PDU with IEC 309 2P+Gnd line cord NEMA PDUS (6x NEMA 5-15R outlets) 39Y8905 DPI 100-127V PDU with Fixed NEMA L5-15P line cord Line cords for PDUs that ship without a line cord 40K9611 DPI 32a Line Cord (IEC 309 3P+N+G) 40K9612 DPI 32a Line Cord (IEC 309 P+N+G) | 46M4004* | 1U 12 C13 Switched and Monitored DPI PDU (without line cord) |
| 71762NX Ultra Density Enterprise C19/C13 PDU Module (without line cord) 71763NU Ultra Density Enterprise C19/C13 PDU 60A/208V/3ph with IEC 309 3P+Gnd line cord C13 Enterprise PDUs (12x IEC 320 C13 outlets) 39M2816 DPI C13 Enterprise PDU+ (without line cord) 39Y8941 DPI Single Phase C13 Enterprise PDU (without line cord) C19 Enterprise PDUs (6x IEC 320 C19 outlets) 39Y8948 DPI Single Phase C19 Enterprise PDU (without line cord) 39Y8923 DPI 60A 3 Phase C19 Enterprise PDU with IEC 309 3P+G (208 V) fixed line cord Front-end PDUs (3x IEC 320 C19 outlets) 39Y8938 DPI 30amp/125V Front-end PDU with NEMA L5-30P line cord 39Y8939 DPI 30amp/250V Front-end PDU with IEC 309 2P+Gnd line cord 39Y8934 DPI 32amp/250V Front-end PDU with IEC 309 2P+Gnd line cord 39Y8930 DPI 60amp/250V Front-end PDU with IEC 309 2P+Gnd line cord 39Y8930 DPI 63amp/250V Front-end PDU with IEC 309 2P+Gnd line cord 39Y8935 DPI 63amp/250V Front-end PDU with IEC 309 2P+Gnd line cord NEMA PDUs (6x NEMA 5-15R outlets) 39Y8905 DPI 100-127V PDU with Fixed NEMA L5-15P line cord Line cords for PDUs that ship without a line cord 40K9611 DPI 32a Line Cord (IEC 309 P+N+G) | 46M4005* | 1U 12 C13 Switched and Monitored 60A 3 Phase PDU with IEC 309 3P+Gnd line cord |
| 71763NU Ultra Density Enterprise C19/C13 PDU 60A/208V/3ph with IEC 309 3P+Gnd line cord C13 Enterprise PDUs (12x IEC 320 C13 outlets) 39M2816 DPI C13 Enterprise PDU+ (without line cord) 39Y8941 DPI Single Phase C13 Enterprise PDU (without line cord) C19 Enterprise PDUs (6x IEC 320 C19 outlets) 39Y8948 DPI Single Phase C19 Enterprise PDU (without line cord) 39Y8923 DPI 60A 3 Phase C19 Enterprise PDU with IEC 309 3P+G (208 V) fixed line cord Front-end PDUs (3x IEC 320 C19 outlets) 39Y8938 DPI 30amp/125V Front-end PDU with NEMA L5-30P line cord 39Y8939 DPI 30amp/250V Front-end PDU with NEMA L6-30P line cord 39Y8934 DPI 32amp/250V Front-end PDU with IEC 309 2P+Gnd line cord 39Y8934 DPI 60amp/250V Front-end PDU with IEC 309 2P+Gnd line cord 39Y8935 DPI 63amp/250V Front-end PDU with IEC 309 2P+Gnd line cord NEMA PDUs (6x NEMA 5-15R outlets) 39Y8905 DPI 100-127V PDU with Fixed NEMA L5-15P line cord Line cords for PDUs that ship without a line cord 40K9611 DPI 32a Line Cord (IEC 309 P+N+G) | Ultra Density E | Enterprise PDUs (9x IEC 320 C13 + 3x IEC 320 C19 outlets) |
| C13 Enterprise PDUs (12x IEC 320 C13 outlets) 39M2816 DPI C13 Enterprise PDU+ (without line cord) 39Y8941 DPI Single Phase C13 Enterprise PDU (without line cord) C19 Enterprise PDUs (6x IEC 320 C19 outlets) 39Y8948 DPI Single Phase C19 Enterprise PDU (without line cord) 39Y8923 DPI 60A 3 Phase C19 Enterprise PDU with IEC 309 3P+G (208 V) fixed line cord Front-end PDUs (3x IEC 320 C19 outlets) 39Y8938 DPI 30amp/125V Front-end PDU with NEMA L5-30P line cord 39Y8939 DPI 30amp/250V Front-end PDU with NEMA L6-30P line cord 39Y8939 DPI 32amp/250V Front-end PDU with IEC 309 2P+Gnd line cord 39Y8940 DPI 60amp/250V Front-end PDU with IEC 309 2P+Gnd line cord 39Y8935 DPI 63amp/250V Front-end PDU with IEC 309 2P+Gnd line cord NEMA PDUs (6x NEMA 5-15R outlets) 39Y8905 DPI 100-127V PDU with Fixed NEMA L5-15P line cord Line cords for PDUs that ship without a line cord 40K9611 DPI 32a Line Cord (IEC 309 3P+N+G) 40K9612 DPI 32a Line Cord (IEC 309 P+N+G) | 71762NX | Ultra Density Enterprise C19/C13 PDU Module (without line cord) |
| 39M2816 DPI C13 Enterprise PDU+ (without line cord) 39Y8941 DPI Single Phase C13 Enterprise PDU (without line cord) C19 Enterprise PDUs (6x IEC 320 C19 outlets) 39Y8948 DPI Single Phase C19 Enterprise PDU (without line cord) 39Y8923 DPI 60A 3 Phase C19 Enterprise PDU with IEC 309 3P+G (208 V) fixed line cord Front-end PDUs (3x IEC 320 C19 outlets) 39Y8938 DPI 30amp/125V Front-end PDU with NEMA L5-30P line cord 39Y8939 DPI 30amp/250V Front-end PDU with NEMA L6-30P line cord 39Y8934 DPI 32amp/250V Front-end PDU with IEC 309 2P+Gnd line cord 39Y8940 DPI 60amp/250V Front-end PDU with IEC 309 2P+Gnd line cord 39Y8935 DPI 63amp/250V Front-end PDU with IEC 309 2P+Gnd line cord NEMA PDUs (6x NEMA 5-15R outlets) 39Y8905 DPI 100-127V PDU with Fixed NEMA L5-15P line cord Line cords for PDUs that ship without a line cord 40K9611 DPI 32a Line Cord (IEC 309 P+N+G) | 71763NU | Ultra Density Enterprise C19/C13 PDU 60A/208V/3ph with IEC 309 3P+Gnd line cord |
| DPI Single Phase C13 Enterprise PDU (without line cord) C19 Enterprise PDUs (6x IEC 320 C19 outlets) 39Y8948 DPI Single Phase C19 Enterprise PDU (without line cord) 39Y8923 DPI 60A 3 Phase C19 Enterprise PDU with IEC 309 3P+G (208 V) fixed line cord Front-end PDUs (3x IEC 320 C19 outlets) 39Y8938 DPI 30amp/125V Front-end PDU with NEMA L5-30P line cord 39Y8939 DPI 30amp/250V Front-end PDU with NEMA L6-30P line cord 39Y8934 DPI 32amp/250V Front-end PDU with IEC 309 2P+Gnd line cord 39Y8940 DPI 60amp/250V Front-end PDU with IEC 309 2P+Gnd line cord 39Y8935 DPI 63amp/250V Front-end PDU with IEC 309 2P+Gnd line cord NEMA PDUs (6x NEMA 5-15R outlets) 39Y8905 DPI 100-127V PDU with Fixed NEMA L5-15P line cord Line cords for PDUs that ship without a line cord 40K9611 DPI 32a Line Cord (IEC 309 3P+N+G) 40K9612 DPI 32a Line Cord (IEC 309 P+N+G) | C13 Enterprise | PDUs (12x IEC 320 C13 outlets) |
| C19 Enterprise PDUs (6x IEC 320 C19 outlets) 39Y8948 DPI Single Phase C19 Enterprise PDU (without line cord) 39Y8923 DPI 60A 3 Phase C19 Enterprise PDU with IEC 309 3P+G (208 V) fixed line cord Front-end PDUs (3x IEC 320 C19 outlets) 39Y8938 DPI 30amp/125V Front-end PDU with NEMA L5-30P line cord 39Y8939 DPI 30amp/250V Front-end PDU with NEMA L6-30P line cord 39Y8934 DPI 32amp/250V Front-end PDU with IEC 309 2P+Gnd line cord 39Y8940 DPI 60amp/250V Front-end PDU with IEC 309 2P+Gnd line cord 39Y8935 DPI 63amp/250V Front-end PDU with IEC 309 2P+Gnd line cord NEMA PDUs (6x NEMA 5-15R outlets) 39Y8905 DPI 100-127V PDU with Fixed NEMA L5-15P line cord Line cords for PDUs that ship without a line cord 40K9611 DPI 32a Line Cord (IEC 309 3P+N+G) 40K9612 DPI 32a Line Cord (IEC 309 P+N+G) | 39M2816 | DPI C13 Enterprise PDU+ (without line cord) |
| 39Y8948 DPI Single Phase C19 Enterprise PDU (without line cord) 39Y8923 DPI 60A 3 Phase C19 Enterprise PDU with IEC 309 3P+G (208 V) fixed line cord Front-end PDUs (3x IEC 320 C19 outlets) 39Y8938 DPI 30amp/125V Front-end PDU with NEMA L5-30P line cord 39Y8939 DPI 30amp/250V Front-end PDU with NEMA L6-30P line cord 39Y8934 DPI 32amp/250V Front-end PDU with IEC 309 2P+Gnd line cord 39Y8940 DPI 60amp/250V Front-end PDU with IEC 309 2P+Gnd line cord 39Y8935 DPI 63amp/250V Front-end PDU with IEC 309 2P+Gnd line cord NEMA PDUs (6x NEMA 5-15R outlets) 39Y8905 DPI 100-127V PDU with Fixed NEMA L5-15P line cord Line cords for PDUs that ship without a line cord 40K9611 DPI 32a Line Cord (IEC 309 3P+N+G) 40K9612 DPI 32a Line Cord (IEC 309 P+N+G) | 39Y8941 | DPI Single Phase C13 Enterprise PDU (without line cord) |
| 39Y8923 DPI 60A 3 Phase C19 Enterprise PDU with IEC 309 3P+G (208 V) fixed line cord Front-end PDUs (3x IEC 320 C19 outlets) 39Y8938 DPI 30amp/125V Front-end PDU with NEMA L5-30P line cord 39Y8939 DPI 30amp/250V Front-end PDU with NEMA L6-30P line cord 39Y8934 DPI 32amp/250V Front-end PDU with IEC 309 2P+Gnd line cord 39Y8940 DPI 60amp/250V Front-end PDU with IEC 309 2P+Gnd line cord 39Y8935 DPI 63amp/250V Front-end PDU with IEC 309 2P+Gnd line cord NEMA PDUs (6x NEMA 5-15R outlets) 39Y8905 DPI 100-127V PDU with Fixed NEMA L5-15P line cord Line cords for PDUs that ship without a line cord 40K9611 DPI 32a Line Cord (IEC 309 3P+N+G) DPI 32a Line Cord (IEC 309 P+N+G) | C19 Enterprise | e PDUs (6x IEC 320 C19 outlets) |
| Front-end PDUs (3x IEC 320 C19 outlets) 39Y8938 DPI 30amp/125V Front-end PDU with NEMA L5-30P line cord 39Y8939 DPI 30amp/250V Front-end PDU with NEMA L6-30P line cord 39Y8934 DPI 32amp/250V Front-end PDU with IEC 309 2P+Gnd line cord 39Y8940 DPI 60amp/250V Front-end PDU with IEC 309 2P+Gnd line cord 39Y8935 DPI 63amp/250V Front-end PDU with IEC 309 2P+Gnd line cord NEMA PDUs (6x NEMA 5-15R outlets) 39Y8905 DPI 100-127V PDU with Fixed NEMA L5-15P line cord Line cords for PDUs that ship without a line cord 40K9611 DPI 32a Line Cord (IEC 309 3P+N+G) DPI 32a Line Cord (IEC 309 P+N+G) | 39Y8948 | DPI Single Phase C19 Enterprise PDU (without line cord) |
| 39Y8938 DPI 30amp/125V Front-end PDU with NEMA L5-30P line cord 39Y8939 DPI 30amp/250V Front-end PDU with NEMA L6-30P line cord 39Y8934 DPI 32amp/250V Front-end PDU with IEC 309 2P+Gnd line cord 39Y8940 DPI 60amp/250V Front-end PDU with IEC 309 2P+Gnd line cord 39Y8935 DPI 63amp/250V Front-end PDU with IEC 309 2P+Gnd line cord NEMA PDUs (6x NEMA 5-15R outlets) 39Y8905 DPI 100-127V PDU with Fixed NEMA L5-15P line cord Line cords for PDUs that ship without a line cord 40K9611 DPI 32a Line Cord (IEC 309 3P+N+G) 40K9612 DPI 32a Line Cord (IEC 309 P+N+G) | 39Y8923 | DPI 60A 3 Phase C19 Enterprise PDU with IEC 309 3P+G (208 V) fixed line cord |
| 39Y8939 DPI 30amp/250V Front-end PDU with NEMA L6-30P line cord 39Y8934 DPI 32amp/250V Front-end PDU with IEC 309 2P+Gnd line cord 39Y8940 DPI 60amp/250V Front-end PDU with IEC 309 2P+Gnd line cord 39Y8935 DPI 63amp/250V Front-end PDU with IEC 309 2P+Gnd line cord NEMA PDUs (6x NEMA 5-15R outlets) 39Y8905 DPI 100-127V PDU with Fixed NEMA L5-15P line cord Line cords for PDUs that ship without a line cord 40K9611 DPI 32a Line Cord (IEC 309 3P+N+G) 40K9612 DPI 32a Line Cord (IEC 309 P+N+G) | Front-end PDU | Js (3x IEC 320 C19 outlets) |
| 39Y8934 DPI 32amp/250V Front-end PDU with IEC 309 2P+Gnd line cord 39Y8940 DPI 60amp/250V Front-end PDU with IEC 309 2P+Gnd line cord 39Y8935 DPI 63amp/250V Front-end PDU with IEC 309 2P+Gnd line cord NEMA PDUs (6x NEMA 5-15R outlets) 39Y8905 DPI 100-127V PDU with Fixed NEMA L5-15P line cord Line cords for PDUs that ship without a line cord 40K9611 DPI 32a Line Cord (IEC 309 3P+N+G) 40K9612 DPI 32a Line Cord (IEC 309 P+N+G) | 39Y8938 | DPI 30amp/125V Front-end PDU with NEMA L5-30P line cord |
| 39Y8940 DPI 60amp/250V Front-end PDU with IEC 309 2P+Gnd line cord 39Y8935 DPI 63amp/250V Front-end PDU with IEC 309 2P+Gnd line cord NEMA PDUs (6x NEMA 5-15R outlets) 39Y8905 DPI 100-127V PDU with Fixed NEMA L5-15P line cord Line cords for PDUs that ship without a line cord 40K9611 DPI 32a Line Cord (IEC 309 3P+N+G) 40K9612 DPI 32a Line Cord (IEC 309 P+N+G) | 39Y8939 | DPI 30amp/250V Front-end PDU with NEMA L6-30P line cord |
| 39Y8935 DPI 63amp/250V Front-end PDU with IEC 309 2P+Gnd line cord NEMA PDUs (6x NEMA 5-15R outlets) 39Y8905 DPI 100-127V PDU with Fixed NEMA L5-15P line cord Line cords for PDUs that ship without a line cord 40K9611 DPI 32a Line Cord (IEC 309 3P+N+G) 40K9612 DPI 32a Line Cord (IEC 309 P+N+G) | 39Y8934 | DPI 32amp/250V Front-end PDU with IEC 309 2P+Gnd line cord |
| NEMA PDUs (6x NEMA 5-15R outlets) 39Y8905 DPI 100-127V PDU with Fixed NEMA L5-15P line cord Line cords for PDUs that ship without a line cord 40K9611 DPI 32a Line Cord (IEC 309 3P+N+G) 40K9612 DPI 32a Line Cord (IEC 309 P+N+G) | 39Y8940 | DPI 60amp/250V Front-end PDU with IEC 309 2P+Gnd line cord |
| 39Y8905 DPI 100-127V PDU with Fixed NEMA L5-15P line cord Line cords for PDUs that ship without a line cord 40K9611 DPI 32a Line Cord (IEC 309 3P+N+G) 40K9612 DPI 32a Line Cord (IEC 309 P+N+G) | 39Y8935 | DPI 63amp/250V Front-end PDU with IEC 309 2P+Gnd line cord |
| Line cords for PDUs that ship without a line cord 40K9611 DPI 32a Line Cord (IEC 309 3P+N+G) 40K9612 DPI 32a Line Cord (IEC 309 P+N+G) | NEMA PDUs (| 6x NEMA 5-15R outlets) |
| 40K9611 DPI 32a Line Cord (IEC 309 3P+N+G) 40K9612 DPI 32a Line Cord (IEC 309 P+N+G) | 39Y8905 | DPI 100-127V PDU with Fixed NEMA L5-15P line cord |
| 40K9612 DPI 32a Line Cord (IEC 309 P+N+G) | Line cords for | PDUs that ship without a line cord |
| · · · · · · · · · · · · · · · · · · · | 40K9611 | DPI 32a Line Cord (IEC 309 3P+N+G) |
| 40K9613 DPI 63a Cord (IEC 309 P+N+G) | 40K9612 | DPI 32a Line Cord (IEC 309 P+N+G) |
| , | 40K9613 | DPI 63a Cord (IEC 309 P+N+G) |
| 40K9614 DPI 30a Line Cord (NEMA L6-30P) | 40K9614 | DPI 30a Line Cord (NEMA L6-30P) |
| 40K9615 DPI 60a Cord (IEC 309 2P+G) | 40K9615 | DPI 60a Cord (IEC 309 2P+G) |
| 40K9617 DPI Australian/NZ 3112 Line Cord | 40K9617 | DPI Australian/NZ 3112 Line Cord |
| 40K9618 DPI Korean 8305 Line Cord | 40K9618 | DPI Korean 8305 Line Cord |

^{*} Not available in USA and Canada

For more information, see the Lenovo Press documents in the PDU category: https://lenovopress.com/servers/options/pdu

Rack cabinets

The server supports the rack cabinets listed in the following table.

Table 41. Rack cabinets

| Part number | Description |
|-------------|--|
| 201886X | 11U Office Enablement Kit |
| 93072RX | 25U Standard Rack |
| 93072PX | 25U Static S2 Standard Rack |
| 93634EX | 42U 1100mm Dynamic Expansion Rack |
| 93634PX | 42U 1100mm Dynamic Rack |
| 93604EX | 42U 1200mm Deep Dynamic Expansion Rack |
| 93604PX | 42U 1200mm Deep Dynamic Rack |
| 93614EX | 42U 1200mm Deep Static Expansion Rack |
| 93614PX | 42U 1200mm Deep Static Rack |
| 93084EX | 42U Enterprise Expansion Rack |
| 93084PX | 42U Enterprise Rack |
| 93074RX | 42U Standard Rack |
| 93074XX | 42U Standard Rack Extension |
| 93624EX | 47U 1200mm Deep Static Expansion Rack |
| 93624PX | 47U 1200mm Deep Static Rack |
| 93634BX | PureFlex® System 42U Expansion Rack |
| 93634DX | PureFlex System 42U Expansion Rack |
| 93634AX | PureFlex System 42U Rack |
| 93634CX | PureFlex System 42U Rack |

For more information, see the list of Product Guides in the Rack cabinets category: https://lenovopress.com/servers/options/racks

KVM console options

The following table lists the supported KVM consoles, keyboards, and KVM switches.

Table 42. Console keyboards

| Part number | Description |
|-------------------|---|
| Consoles | |
| 17238BX | 1U 18.5" Standard Console (without keyboard) |
| Console keyboards | |
| 00MW310 | Lenovo UltraNav Keyboard USB - US Eng |
| 46W6713 | Keyboard w/ Int. Pointing Device USB - Arabic 253 RoHS v2 |
| 46W6714 | Keyboard w/ Int. Pointing Device USB - Belg/UK 120 RoHS v2 |
| 46W6715 | Keyboard w/ Int. Pointing Device USB - Chinese/US 467 RoHS v2 |
| 46W6716 | Keyboard w/ Int. Pointing Device USB - Czech 489 RoHS v2 |
| 46W6717 | Keyboard w/ Int. Pointing Device USB - Danish 159 RoHS v2 |
| 46W6718 | Keyboard w/ Int. Pointing Device USB - Dutch 143 RoHS v2 |

| Part number | Description |
|-----------------------|---|
| • | |
| 46W6719 | Keyboard w/ Int. Pointing Device USB - French 189 RoHS v2 |
| 46W6720 | Keyboard w/ Int. Pointing Device USB - Fr/Canada 445 RoHS v2 |
| 46W6721 | Keyboard w/ Int. Pointing Device USB - German 129 RoHS v2 |
| 46W6722 | Keyboard w/ Int. Pointing Device USB - Greek 219 RoHS v2 |
| 46W6723 | Keyboard w/ Int. Pointing Device USB - Hebrew 212 RoHS v2 |
| 46W6724 | Keyboard w/ Int. Pointing Device USB - Hungarian 208 RoHS v2 |
| 46W6725 | Keyboard w/ Int. Pointing Device USB - Italian 141 RoHS v2 |
| 46W6726 | Keyboard w/ Int. Pointing Device USB - Japanese 194 RoHS v2 |
| 46W6727 | Keyboard w/ Int. Pointing Device USB - Korean 413 RoHS v2 |
| 46W6728 | Keyboard w/ Int. Pointing Device USB - LA Span 171 RoHS v2 |
| 46W6729 | Keyboard w/ Int. Pointing Device USB - Norwegian 155 RoHS v2 |
| 46W6730 | Keyboard w/ Int. Pointing Device USB - Polish 214 RoHS v2 |
| 46W6731 | Keyboard w/ Int. Pointing Device USB - Portuguese 163 RoHS v2 |
| 46W6732 | Keyboard w/ Int. Pointing Device USB - Russian 441 RoHS v2 |
| 46W6733 | Keyboard w/ Int. Pointing Device USB - Slovak 245 RoHS v2 |
| 46W6734 | Keyboard w/ Int. Pointing Device USB - Spanish 172 RoHS v2 |
| 46W6735 | Keyboard w/ Int. Pointing Device USB - Swed/Finn 153 RoHS v2 |
| 46W6736 | Keyboard w/ Int. Pointing Device USB - Swiss F/G 150 RoHS v2 |
| 46W6737 | Keyboard w/ Int. Pointing Device USB - Thai 191 RoHS v2 |
| 46W6738 | Keyboard w/ Int. Pointing Device USB - Turkish 179 RoHS v2 |
| 46W6739 | Keyboard w/ Int. Pointing Device USB - UK Eng 166 RoHS v2 |
| 46W6740 | Keyboard w/ Int. Pointing Device USB - US Euro 103P RoHS v2 |
| 46W6741 | Keyboard w/ Int. Pointing Device USB - Slovenian 234 RoHS v2 |
| Console switches | |
| 1754D2X | Global 4x2x32 Console Manager (GCM32) |
| 1754D1X | Global 2x2x16 Console Manager (GCM16) |
| 1754A2X | Local 2x16 Console Manager (LCM16) |
| 1754A1X | Local 1x8 Console Manager (LCM8) |
| Console switch cables | |
| 43V6147 | Single Cable USB Conversion Option (UCO) |
| 39M2895 | USB Conversion Option (4 Pack UCO) |
| 46M5383 | Virtual Media Conversion Option Gen2 (VCO2) |
| 46M5382 | Serial Conversion Option (SCO) |

For more information, see the list of Product Guides in the KVM Switches and Consoles category: http://lenovopress.com/servers/options/kvm

Lenovo Financial Services

Lenovo Financial Services reinforces Lenovo's commitment to deliver pioneering products and services that are recognized for their quality, excellence, and trustworthiness. Lenovo Financial Services offers financing solutions and services that complement your technology solution anywhere in the world.

We are dedicated to delivering a positive finance experience for customers like you who want to maximize your purchase power by obtaining the technology you need today, protect against technology obsolescence, and preserve your capital for other uses.

We work with businesses, non-profit organizations, governments and educational institutions to finance their entire technology solution. We focus on making it easy to do business with us. Our highly experienced team of finance professionals operates in a work culture that emphasizes the importance of providing outstanding customer service. Our systems, processes and flexible policies support our goal of providing customers with a positive experience.

We finance your entire solution. Unlike others, we allow you to bundle everything you need from hardware and software to service contracts, installation costs, training fees, and sales tax. If you decide weeks or months later to add to your solution, we can consolidate everything into a single invoice.

Our Premier Client services provide large accounts with special handling services to ensure these complex transactions are serviced properly. As a premier client, you have a dedicated finance specialist who manages your account through its life, from first invoice through asset return or purchase. This specialist develops an in-depth understanding of your invoice and payment requirements. For you, this dedication provides a high-quality, easy, and positive financing experience.

For your region specific offers please ask your Lenovo sales representative or your technology provider about the use of Lenovo Financial Services. For more information, see the following Lenovo website:

https://www.lenovo.com/us/en/landingpage/lenovo-financial-services/

Related publications and links

For more information, see these resources:

- ThinkServer RD350 product page http://shop.lenovo.com/us/en/systems/servers/racks/thinkserver/rd350/
- ThinkServer RD350 User Guide and Hardware Maintenance Manual https://download.lenovo.com/ibmdl/pub/pc/pccbbs/thinkservers/rd350 ug en.pdf
- Lenovo Quick Pick http://www.lenovoquickpick.com/usa/system/thinkserver/rd-series/rd350
- Lenovo Support for the RD350 http://support.lenovo.com/us/en/products/servers/thinkserver-rack-servers/thinkserver-rd350
- ThinkServer Power Planner http://support.lenovo.com/us/en/downloads/ds101155
- Lenovo PSREF Product Specifications Reference http://psref.lenovo.com/Product/121

Related product families

Product families related to this document are the following:

2-Socket Rack Servers

Notices

Lenovo may not offer the products, services, or features discussed in this document in all countries. Consult your local Lenovo representative for information on the products and services currently available in your area. Any reference to a Lenovo product, program, or service is not intended to state or imply that only that Lenovo product, program, or service may be used. Any functionally equivalent product, program, or service that does not infringe any Lenovo intellectual property right may be used instead. However, it is the user's responsibility to evaluate and verify the operation of any other product, program, or service. Lenovo may have patents or pending patent applications covering subject matter described in this document. The furnishing of this document does not give you any license to these patents. You can send license inquiries, in writing, to:

Lenovo (United States), Inc. 1009 Think Place - Building One Morrisville, NC 27560 U.S.A.

Attention: Lenovo Director of Licensing

LENOVO PROVIDES THIS PUBLICATION "AS IS" WITHOUT WARRANTY OF ANY KIND, EITHER EXPRESS OR IMPLIED, INCLUDING, BUT NOT LIMITED TO, THE IMPLIED WARRANTIES OF NON-INFRINGEMENT, MERCHANTABILITY OR FITNESS FOR A PARTICULAR PURPOSE. Some jurisdictions do not allow disclaimer of express or implied warranties in certain transactions, therefore, this statement may not apply to you.

This information could include technical inaccuracies or typographical errors. Changes are periodically made to the information herein; these changes will be incorporated in new editions of the publication. Lenovo may make improvements and/or changes in the product(s) and/or the program(s) described in this publication at any time without notice.

The products described in this document are not intended for use in implantation or other life support applications where malfunction may result in injury or death to persons. The information contained in this document does not affect or change Lenovo product specifications or warranties. Nothing in this document shall operate as an express or implied license or indemnity under the intellectual property rights of Lenovo or third parties. All information contained in this document was obtained in specific environments and is presented as an illustration. The result obtained in other operating environments may vary. Lenovo may use or distribute any of the information you supply in any way it believes appropriate without incurring any obligation to you.

Any references in this publication to non-Lenovo Web sites are provided for convenience only and do not in any manner serve as an endorsement of those Web sites. The materials at those Web sites are not part of the materials for this Lenovo product, and use of those Web sites is at your own risk. Any performance data contained herein was determined in a controlled environment. Therefore, the result obtained in other operating environments may vary significantly. Some measurements may have been made on development-level systems and there is no guarantee that these measurements will be the same on generally available systems. Furthermore, some measurements may have been estimated through extrapolation. Actual results may vary. Users of this document should verify the applicable data for their specific environment.

© Copyright Lenovo 2020. All rights reserved.

This document, TIPS1282, was created or updated on February 3, 2018.

Send us your comments in one of the following ways:

- Use the online Contact us review form found at: http://lenovopress.com/TIPS1282
- Send your comments in an e-mail to: comments@lenovopress.com

This document is available online at http://lenovopress.com/TIPS1282.

Trademarks

Lenovo and the Lenovo logo are trademarks or registered trademarks of Lenovo in the United States, other countries, or both. A current list of Lenovo trademarks is available on the Web at https://www.lenovo.com/us/en/legal/copytrade/.

The following terms are trademarks of Lenovo in the United States, other countries, or both:

Lenovo®

AnyFabric®

Lenovo Services

RackSwitch

System x®

ThinkServer®

ThinkSystem

UltraNav®

The following terms are trademarks of other companies:

Intel® and Xeon® are trademarks of Intel Corporation or its subsidiaries.

Linux® is the trademark of Linus Torvalds in the U.S. and other countries.

BitLocker®, Hyper-V®, Microsoft®, PowerShell, Windows Server®, and Windows® are trademarks of Microsoft Corporation in the United States, other countries, or both.

Other company, product, or service names may be trademarks or service marks of others.